• Understanding chemical permeation and the standard permeation test - *pages 14 & 15* 

# Includes articles on:

- Understanding infectious agent protection and EN 14126 - page 21
- Understanding anti-static and the EN 1149
   standard page 28

Also includes new protective clothing selection flow chart - centre pages

- Understanding radiant heat in the EN 11612 standard *page 38*
- Understanding Arc Flash heat protection
   *page 39*



# **Buyers Guide**

to the complete range of Lakeland CE certified clothing for protection against Chemicals, Flames, Heat and Arc Flash

# Why choose Lakeland?



# Lakeland CE Certified Protective Clothing Range

This catalogue provides an overview of the full range of CE certified protective clothing manufactured by Lakeland Industries Inc.

Lakeland is the original manufacturer of disposable protective clothing; its predecessor being the first to produce garments using polymer fibrebased nonwovens. Lakeland has several decades of experience in the development, design, manufacture and supply of limited life protective workwear.

Originating in Alabama, USA and with a head office in New York, the company increasingly has a global and growing footprint with production facilities and sales offices in most regions of the world. Lakeland protective clothing is now used by industrial, medical and emergency response personnel in over 40 countries. Lakeland Protects People, and the drive to protect more workers better, globally, continues.

Lakeland is known for high quality, derived from a high level of experience and expertise. This perhaps explains why the company was one of the global manufacturers approached by the UK government's Department For International Development (DFID) in 2014 for supply of garments for use by aid workers in the Ebola relief effort in Sierra Leone.

The full range of CE certified product is outlined here. For more detail, or for advice on chemical suit and Type 5 & 6 coverall selection, request individual product data sheets or one of our guides to garment selection - all available in multiple languages.

For more information contact sales-europe@lakeland.com

# Other Product Guides and Datasheets Available



The Guide to Selection of Chemical Suits A guide to the key factors for consideration in selecting the best chemical suit for the job to maximise protection and comfort whilst minimising cost.



What are the key factors in selecting a Type 5 & 6 disposable coverall and how do you select the best one for the job? This guide looks at the key issues and guides users to which fabric type is the best for different applications.

.... +++ +++++ 11444

**Product sheets** Individual product sheets include details on specific products

All products shown in this brochure are fully certified to the latest relevant CE standards.

Copies of CE Certificates are available on request and Certificates of Conformity are available to download from our web site at www.lakeland.com/europe

Protect Your People™

# Contents


Section Introduction Pages	
Chemical Suits : Key factors in suit selection	Page 4
Type 5 & 6 Coveralls : Key factors in suit selection	Page 16
Cool Suits $^{\circ}$ : The Cool Suit $^{\circ}$ principle	Page 25
$Pyrolon^{TM}:Why\;use\;Pyrolon^{TM}?\;$	Page 30
ALM® : What is aluminised clothing?	Page 35
Arc & Heat Protection : Understanding Arc Flash	Page 39

#### **Additional Information**

Chemical suits, Type 4 to 6 coveralls and Pyrolon <sup>™</sup> styles	Page 13
Liquid, dust and protection selection flow chart	Page 22-23
CE certification and applications chart	Page 24
ALM® accessories and styles	Page 37
Selection, use, storage, shelf-life and disposal	Page 43
Why use Lakeland?	Back cover

#### **Product Pages**

A range of clothing Chemical for protection Suits against hazardous page 5 - 12 liquid, vapour and gaseous chemicals



A range of clothing Types 5 & 6 for protection against hazardou (& Type 4) page 17-20 dusts and light liquid sprays and splashes.



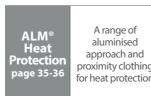


and flame

retardency



A range of clothing combining



Chemical,

FR Protection

page 31-33

ARC &

Heat

Protection

page 40-42



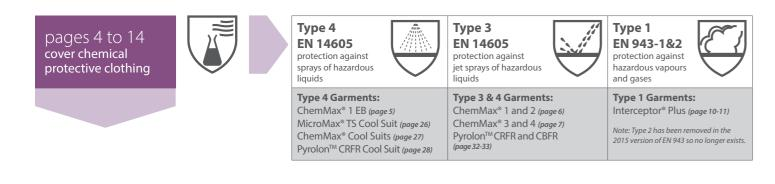
	EN 61482-1&2	Multi-risk	EN 46
A range of clothing		Different Di mananan	
for protection			
against the heat		ALC: NO DEF	
hazards of arc flash		THE R. P. LEWIS	
and CE certified fire-			-
fighters clothing	CONTRACTOR OF THE		
	ARC <sup>®</sup> 43	ARC <sup>®</sup> Flash	Fire Fiat



#### Articles

Chemical Suits : The benefits of understanding Type 3 & 4 differences	Page 8
Chemical Suits : Understanding permeation and permeation test data	Page 14
Chemical Suits : PermaSURE®	Page 15
Type 5 & 6 Coveralls : Consider the 'bellows effect'	Page 18
Infectious Agent Protection : Understanding EN 14126	Page 21
Understanding anti-static on protective clothing	Page 28-29
The importance of garment design : Super B-style	Page 34
Understanding EN 11612 and flame and heat protection	Page 38

# Introduction: Clothing For Protection Against Hazardous Chemicals



Consider three key factors when selecting the most appropriate clothing for an application



'Breakthrough time' provided by (EN 6529 or ASTM F739) permeation tests can be used for comparison of fabrics but provides no information about how long you are safe.

Consider the hazard presented by the chemical:

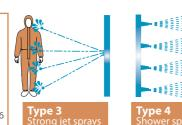
How toxic is it?

- Is it harmful in very small quantities?
- Is it carcinogenic or causes long term harm in other ways?
- Is the application performed in a warm temperature? (permeation rates increase at higher
- temperatures). What effect does temperature have on the safe use time?
- Calculate a maximum safe use time using permeation rates, temperature & chemical toxicity.

# th hazard . spray type

Protection against gases and vapours may require a Type 1 gas-tight suit such as Interceptor® Plus (pages 10-11) The type of spray in the application indicates whether a Type 3, 4 or 6 garment is required.

However, with a highly toxic chemical even if the spray type indicates a Type 6 garment, a higher level of protection might be appropriate.



Factors relating to :

The Task

Approximately 80% or more applications in the market are Type 4 and not Type 3. (See page 8)



A variety of factors relating to the task and where it is performed can influence the choice of garment

equest Lakeland's 'Guide

to Chemical Suit Selection'

for more details, including

chemical permeation

comparison tables.

and physical properties

Three groups of factors can be considered.



**The Environment** 

All such factors may influence the choice of fabric and garment design: (physical properties, colour, nois level and additional properties such as flammability).

CE standard physical tests can be used to assess comparative performance in terms of durability using abrasion resistance, tear strength etc.



See centre pages for a flow chart guide to selection of chemical



for Lakeland chemical suits ChemMax<sup>®</sup> 3, ChemMax<sup>®</sup> 4 Plus and Interceptor® Plus (See page 14-15)

# Type 3 or Type 4?

Determining that the application is Type 4 rather than Type 3 means selecting more comfortable options such as a ChemMax<sup>®</sup> Cool Suit. (See pages 25 - 28)

Others

# Protect Your People™

# ChemMax<sup>®</sup> 1EB

ChemMax<sup>®</sup> 1



# Proper

Abrasion Resis Flex Cracking Trapezoidal Tea Tensile Strength Puncture Resist Anti-Static (Surface Resista Seam Strength \* according to EN 1149-5



# Lightweight coverall for Type 3 & 4 protection against a wide range of chemicals - 87gsm.

# Proper

Abrasion Resist Flex Cracking Trapezoidal Tea Tensile Strength Puncture Resista Anti-Static (Surface Resista Seam Strength \* according to EN 1149-5

se	

www.lakeland.com/europe



Lightweight Type 4 chemical suit ideal for tank cleaning, spray cleaning and infectious agent protection - 87gsm.

- · Very lightweight, soft and flexible fabric.
- · Low noise level improved comfort and safety.
- Cost effective Type 4 chemical protection. (Type 3 with additional tape on flap)
- Infectious Agent Barrier passes at highest classes in all four
- EN 14126 bio-hazard tests (this version was used extensively by UK
- Government health workers in 2015 West African Ebola Crisis).
- Thumb loops to secure sleeves.

Physical Properties		
ty	EN Standard	CE Class
ance	EN 530	2
	ISO 7854	1
ır	ISO 9073	3
h	EN 13934	2
ance	EN 863	2
ance)	EN 1149-1	Pass* (<2.5 x 10°Ω)
	EN 13935-2	4

ChemMax® 1EB achieves Type 3 only with the zip flap securely taped up.



- · Very lightweight, soft and flexible fabric.
- · Low noise level improved comfort and safety.
- Very cost effective Type 3 & 4 chemical protection.
- Infectious Agent Barrier passes at highest classes in all four EN 14126 bio-hazard tests (the EB version used extensively by UK Government health workers in 2015 West African Ebola Crisis).
- Cushioned double-layer knee pads for increased comfort and safety.

Physical Properties			
y	EN Standard	CE Class	
ance	EN 530	2	
	ISO 7854	1	
r	ISO 9073	3	
ı	EN 13934	2	
ance	EN 863	2	
ince)	EN 1149-1	Pass* (<2.5 x 10°Ω)	
	EN 13935-2	4	
N 1140 F			



# ChemMax<sup>®</sup> 2



Propriatory established chemical barrier film laminated to spunbond PP substrate -135gsm.

Extremely soft and flexible compared to coveralls offering similar protection level.

Stitched & Taped Seams TYPE 3B TYPE 4B TYPE 4B TYPE 4B TYPE 5B TYPE 4B TYPE 5B TYPE 4B

- White with grey seams for easy identification and high visibility.
- Low noise level improved comfort and safety.
- Low price compared to other coveralls offering similar protection.
- Permeation testing achieves similar or better result on 66% of 100 chemicals tested compared to more expensive competitors.
- Cushioned double-layer knee pads for increased comfort and safety.

Physical Properties		
Property	EN Standard	CE Class
Abrasion Resistance	EN 530	6
Flex Cracking	ISO 7854	2
Trapezoidal Tear	ISO 9073	4
Tensile Strength	EN 13934	3
Puncture Resistance	EN 863	2
Anti-Static (Surface Resistance)	EN 1149-1	Pass*(<2.5 x 10°Ω)
Seam Strength	EN 13935-2	4
* according to EN 1149-5		

TYPE /

,)	400, 450, 527, 025, 024, 023NS, 021		
-11	For more information, see page 13		
B	Available in: White with grey seams		
5	SUPER B-STYLE Nummer		

Styles available: 428, L428, 430, 430G,

**Chemical Protection** 

For chemical per test results: See Chemical Suit Selection Guide

Ŀj

Service Protect Your People™

ChemMax<sup>®</sup> 4 Plus

Powered by PermaSURE®



Stitched &Taped Seams

# Property Abrasion Resist Flex Cracking Flex Cracking @ Trapezoidal Tea ensile Strengt Puncture Resist Anti-Static (Surface Resista

Seam Strengtl \* according to EN 1149-5



## ChemMax<sup>®</sup>3 Powered by PermaSURE®



Lightweight coverall for Type 3 & 4 protection against a wide range of chemicals - 170gsm.

- Co-extrusion fabric construction. Results in smoother and more consistent fabric than bonded or glued competitors.
- Superior softness and flexibility and more consistent chemical barrier (no 'pinching' or thinner bond points as seen in competitor fabrics).
- · European manufactured fabric, tested against a full range of chemical warfare agents for anti-terror and civil defence operations.
- · Very low noise level. Safer and improved comfort.
- Cushioned double-layer knee pads for increased comfort and safety.

Physical Properties		
Property	EN Standard	CE Class
Abrasion Resistance	EN 530	6
Flex Cracking	ISO 7854	1
Trapezoidal Tear	ISO 9073	4
Tensile Strength	EN 13934	3
Puncture Resistance	EN 863	2
Anti-Static (Surface Resistance)	EN 1149-1	Pass* (<2.5 x 10°Ω)
Seam Strength	EN 13935-2	4
* according to EN 1149-5		
-		

Use PermaSURE® (page 15) to access instant safe-use times PermaSURE against over 4000 chemicals





# 443

www.lakeland.com/europe



sales-europe@lakeland.com













· Co-extrusion fabric construction. Results in smoother and more consistent fabric than bonded or glued competitors.

Superior softness and flexibility and more consistent chemical barrier (no 'pinching' or thinner bond points as seen in competitor fabrics).

European manufactured fabric. Tested against a full range of chemical warfare agents for anti-terror and civil defence operations.

Very soft and flexible material for enhanced comfort.

• Cushioned double-layer knee pads for increased comfort and safety.

# **Physical Properties**

	EN Standard	CE Class
ance	EN 530	6
	ISO 7854	1
-30°c	ISO 7854	2
r	ISO 9073	4
1	EN 13934	3
ance	EN 863	2
nce)	EN 1149-5/1	Pass* (<2.5 x 10 <sup>9</sup> Ω)
	EN 13935-2	4



Yellov

See Chemical Suit Selection Guide





Use PermaSURE® (page 15) to access instant safe-use times against over 4000 chemicals

# ChemMAX<sup>®</sup> Encapsulating suits use a fully encapsulating design including full hood with face visor & attached boots

· Rear entry encapsulating suit with 20mil PVC visor

- Flat and expanded back versions available (see styles below)
- Attached boots with boot overflaps

• Rear mounted zip with storm flap

· One hood-mounted exhaust port with protective shroud to allow escape of exhaled air

· Elastic wrists (use with push-lock connection system - not supplied optional extra: see page 9)

• Spacious and generous design for comfort and freedom of movement Available in ChemMAX<sup>®</sup> 1, 2, 3 and 4 Plus fabrics.

• Certified to Types 3 & 4. These are not gas-tight suits and are not suitable for protection against hazardous gases and vapours

#### Styles available: 400 - Flat back with air inlet hose

To be worn with a breathing mask fed by compressed air hose. This can be fed through the air inlet hose to the mask worn inside the suit. The exhaust valve allows escape of exhaled air.

450 - Expanded back for internally worn selfcontained breathing apparatus

o be worn with self-contained breathing apparatus or breathing purposes. The exhaust valve allows escape of exhaled air.

Available in: ChemMax 1, 2, 3 and 4 Plus Colours according to fabric choice



For physical properties and chemical permeation data: See properties on ChemMax 1 2. 3 and 4 Plus.



Use PermaSURE® with ChemMAX® 3 and 4 PLUS (page 15) to access instant safe-wear times on over 4000 chemicals

#### **Chemical Protection**

# Selection of Chemical Suits: The benefits of understanding Type 3 & 4 differences

# Why is it useful to understand 2 reasons! the differences between Type 3 Higher comfort and 4? and lower cost CE Standard EN 14605 clearly defines two different types of protection VDP These types of spray hazard are different. Why? Yet most garments on the market are BOTH Type 3 and Type 4.

Understanding the difference between Type 3 & 4 and deciding which applies to your application can be important in targeting the best protection whilst maximising comfort and minimising cost

Most applications are Type 4 rather than Type 3. So buying a Type 3 garment can mean both paying for more protection than needed AND sacrificing improved levels of comfort.

# So what is the difference between Type 3 and 4?

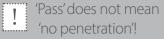
The standard CE finished garment type tests (defined in EN 17491 parts 3 and 4) are useful in understanding the differences.

Test Method

A test suit is sprayed with a liquid to identify the effectiveness of the suit in preventing penetration.

The temperature and lowered surface tension of the liquid are carefully controlled.

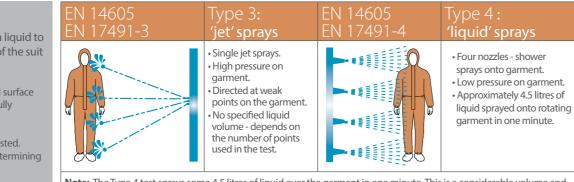
Three garment samples are tested. Specific criteria are used in determining a pass or fail.



A 'pass' in liquid penetration type tests does not mean that NO chemical has penetrated inside the garments.

Some minimal penetration is allowed across the three samples. This is determined using a specific calibration method related to the liquid used in each specific test.

Whilst the allowance is minimal, it should be considered when protecting against chemicals that can be harmful in very small quantities.



Note: The Type 4 test sprays some 4.5 litres of liquid over the garment in one minute. This is a considerable volume and indicates that a Type 4 garment is still effectively liquid tight, even though it may not protect against the type of directed high pressure sprays used in a Type 3 test.

Identifying that your application is a Type 4 rather than a Type 3 means greater flexibility to choose a garment that may be more comfortable and cost less such as:

Breathable Type 4 chemical protection

for greater comfort (page 27)



ChemMax<sup>®</sup> 1EB Simple design ChemMax<sup>®</sup> 1 coverall for Type 4 applications (page 5)



ChemMax<sup>®</sup> Ensemble Jacket with hood and separate pants or 3-piece jacket, hood with visor and pants for more flexibility



Push-Lock<sup>®</sup> Glove Connection System

The Lakeland Push-Lock® Glove Connection System provides a secure alternative to using the traditional method of adhesive tape to seal the glove to the garment sleeve.

#### There are several advantages:-

Adhesive Tape	Push-Lock <sup>®</sup> Glove Connection
Haphazard - no control or knowledge as to whether the tape actually creates a seal.	Tested to the Type 3 Jet test with ChemMax <sup>®</sup> 1, 2, 3 and 4 Plus
Two operatives needed - the tape must be applied by another operative after the suit is donned.	The user attaches the gloves before donning the suit.
Cost - correct chemical tape for gloves sealing is expensive.	The Push-Lock <sup>®</sup> glove connection system can be used repeatedly - the more uses the more cost effective it becomes.
Cost control - very difficult to control how much tape is used.	Cost is known precisely and gets less with re-use.
Uncomfortable - tape MUST be applied tightly to the wrist if it is effective.	The Push-Lock <sup>®</sup> system sits loosely and comfortably on the wrist.
Must be removed by another operative and damages the suit sleeve, making it unusable in the process.	Suit is removed by the user with the gloves attached. Suit can be re-used if undamaged and uncontaminated.

Page 8



# Unique system to connect chemical gloves to ChemMax<sup>®</sup> coverall sleeves.

- Two concentric plastic rings clip together with glove and sleeve between.
- Provides liquid-tight seal tested and approved to Type 3 Jet Spray with ChemMax<sup>®</sup> 1, 2, 3 and 4 Plus garments.
- Multi-use so more cost effective.
- Simpler and quicker to use and fit compared to traditional taping of sleeve and glove.
- Available in cartons of 20 rings (to equip 5 garments)



Page 10

Protect Your People™

# Interceptor<sup>®</sup> Plus Powered by PermaSURE®

- Inside waist belt
- Storage bag included

- Multi-layer film technology creates a light and flexible high barrier against a wide range of high hazard chemicals. Weight 365gsm. Certified to EN 943-1:2015+A1:2019 Type 1a
  - (Note: excluding clause 5.4)
  - Superior design featuring double-taped seams (inside & out).
  - Standard or wide-vision visor options; two-layer visor with unique sealing technology for high chemical barrier.
  - Double layer chemical glove system.
  - European manufactured fabric. Tested against a full range of chemical warfare agents for anti-terror and civil defence operations.
  - Very soft and flexible material for enhanced comfort.
  - · Front and rear entry design options.
  - Inner chemical glove with outer 27mil butyl glove.
  - · Two rear mounted exhaust valves.
  - Attached sock boot with boot overflaps.

**PermaSURE**<sup>®</sup> <sup>9</sup> Use PermaSURE<sup>®</sup> (page 15) to access instant safe-use times against over 4000 chemicals

Chemical	CAS No.	CE Class
Acetone	67-64-1	6
Acetonitrile	70-05-8	6
Carbon Disulphide	75-15-0	6
Dichloromethane	75-09-2	6
Diethylamine	209-89-7	6
Ethyl Acetate	141-78-6	6
n-Hexane	110-54-3	6
Methanol	67-56-1	6
Sodium Hydroxide (40%)	1310-73-2	6
Sulphuric Acid (96%)	7664-93-9	6
Tetrahydrafuran	109-99-9	6
Toluene	95-47-6	6
Chemical- gas		
Ammonia 99%	7664-41-7	6
Chlorine 99.5%	7782-50-5	6
Hydrogen Chloride (99%)	7647-01-0	6

that a wearer is safe wearing the suit in any specific application. Powered by PermaSURE® easy-to-use smartphone app with quick access to safe-wear times for over 4000 chemicals.

See the Guide to Chemical Suit Selection or web site chemical search page for full list of chemicals tested.

Chemical Warfare Agents
Interceptor® Plus has been tested independantly against permeation by common
chemical warfare agents according to the FINABEL test method. (1 x 50 µg / 37°c / 24H)

5	5		1.0
Acronym	No of tests	Fabric result hours:min	Seam result hours:min
HD	3	>24:00	>24:00
L	3	>24:00	>24:00
VX	3	>24:00	>24:00
GB	3	>24:00	>24:00
GA	3	>24:00	>24:00
GD	3	>24:00	>24:00
	HD L VX GB GA	HD         3           L         3           VX         3           GB         3           GA         3	Acronym         No of tests         hours:min           HD         3         >24:00           L         3         >24:00           VX         3         >24:00           GB         3         >24:00           GA         3         >24:00

Note: that testing has been conducted against the Interceptor<sup>®</sup> Plus fabric and the seam. In the tests, the challenge was made against the seam with 50% of the fabric only and 50% on the seam. As can be seen tion was recorded in 24 hours across 3 tests on each agen

# Interceptor<sup>®</sup> Plus Design features Powered by PermaSURE®

Fully sealed to the external environment, the Interceptor® Plus coverall is worn with SCBA inside the suit - a generous backpack allows use of most portable breathing apparatus. Interceptor® Plus includes as standard a number of design features making it the best choice for gas-tight protection available.





**Chemical Protection** 

Interceptor® Plus is Lakeland's gas-tight, Type 1a chemical protective coverall. It should be used with an internally worn SCBA for full protection against a wide range of hazardous chemicals in liquid, gaseous and vapour form.



Phy	vsical Propertie	s
Property	EN Standard	CE Class
Abrasion Resistance	EN 530	б
Flex Cracking	ISO 7854	2
Trapezoidal Tear	ISO 9073	б
Tensile Strength	EN 13934	4
Puncture Resistance	EN 863	2
Seam Strength	EN 13935-2	б

Basic Style Options

ICP 640

ICP 650

ICP 640W -

Available in: Blue

ICP 650W

Front entry / standard width visor

Rear entry / standard width visor

Front entry / wide vision visor

Rear entry / wide vision visor

#### Interceptor<sup>®</sup> Plus Styles



Fully encapsulated suit featuring double layer visor, gas-tight zip and attached boots and gloves:

- Expanded back, attached sock boots with boot flaps Seams sealed inside and out
- 122cm gas tight zipper with outer storm flaps
- Butyl double layer attached gloves

www.lakeland.com/europe

#### **Chemical Protection**

# Lakeland Cool Vest<sup>®</sup> - ECV50C



Cool Vest<sup>®</sup> is designed to be worn underneath any chemical suit to keep the wearer cool and comfortable in warm environments

- Uses phase change material pouches to maintain a cooling temperature of 14°C for up to 3 hours\*
- Four pouches are inserted into pockets inside the vest; two in the back and two in the front.
- Pouches gradually absorb heat from the body so the wearer stays cool, resulting in improved work rates and productivity.
- Phase-change pouches are easily 'charged' by placing in a refrigerator, in cool water or simply in a cool area overnight.
- Cool Vest® fabric is 100% 180gsm cotton with pockets made in 100gsm polyester mesh.
- Available in two sizes : S-L and XL-XXL
- Available as a single vest with one set of cooling phase-change pouches.
- Sets of cooling pouches available separately so that one set can be charged whilst one is used to allow continuous working.

\* Subject to work type, ambient temperature and environment



The Cool Vest<sup>®</sup> can be worn with any chemical suit in order to enhance the bodies own ability to remove heat by absorbing heat energy directly from the body.

The result can be improved moral, increased work rates and higher productivity.

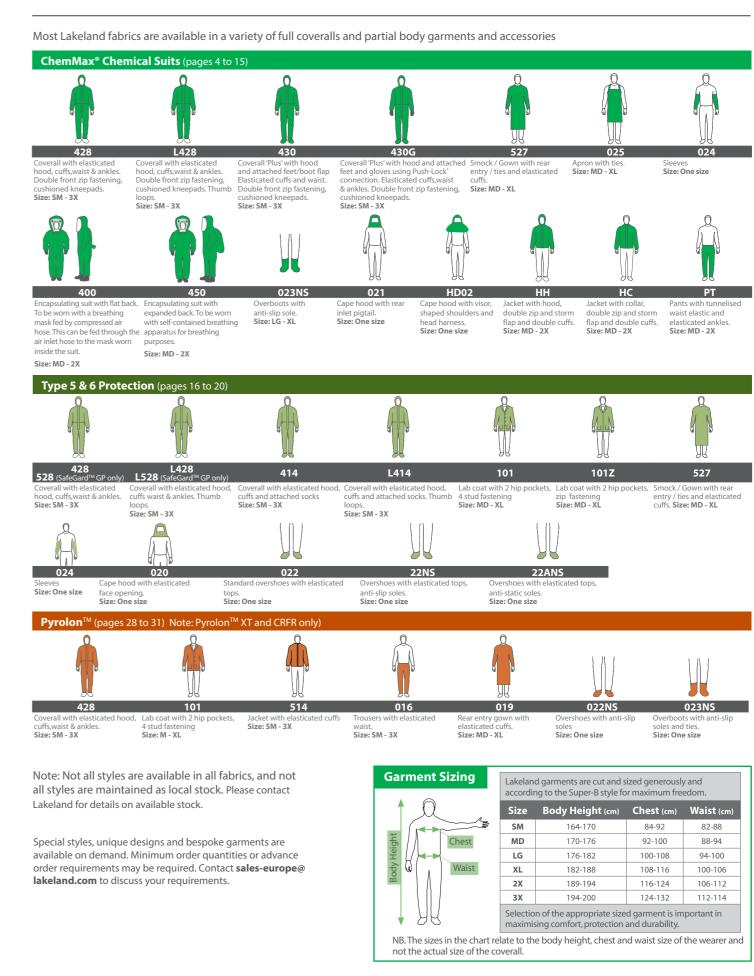


more comfortable, try one of Lakelands range of Cool Suits® offering Type 4 to 6 protection against a range of hazardous dusts and chemicals. (see page 25)

Alternatively to help workers stay more cool and



# Styles, Accessories and Sizing Information



www.lakeland.com/europe

sales-europe@lakeland.com



# Understanding Permeation and Permeation Test Data

Permeation is the process by which a chemical will pass through a fabric at a molecular level. Many users of chemical suits refer to 'breakthrough' in a permeation test to indicate that a suit is safe to use. However, they are often unaware that permeation testing is intended for comparison of fabric performance only and is not suitable to indicate safe use. This article explains why.

If you are involved in chemical suit selection you will be familiar with chemical permeation test breakthrough times - often (incorrectly) used to indicate whether a wearer is safe or not against a specific chemical.

However, test breakthrough does not indicate when the chemical first breaks through the fabric, but is recorded when the RATE OF PERMEATION reaches 1.0µg / min / cm<sup>2\*</sup>. (Point B on the graph) (\* In the CE standard test. The ASTM standard test uses 0.1ug/min/cm<sup>2</sup>)

Thus, as the graph indicates, at the point of test breakthrough the chemical has already been permeating through the fabric and may have come into contact with the user.

Does this mean you are safe or not?

Without more analysis of the volume permeated and the toxicity of the chemical, you simply don't know. The fact is, permeation test breakthrough provides no information about how long a user is safe against a specific chemical.

What should permeation test breakthrough be used for?

The CE Test standard EN 6529 clearly states that permeation test data is intended for comparison of fabric permeation resistance performance - in other words it can indicate whether the performance against a chemical is better for one fabric than another. The standard also states that permeation test data cannot be used to indicate whether a wearer is safe or not for any specific duration.



#### The problem of temperature

All permeation tests are conducted at 23°C in order to ensure compatibility of results. However, it is known that permeation rate increases with temperature. So if you work in a higher temperature than 23°C the permeation test may be indicating a much lower rate of permeation than in the real world where permeation may occur much more quickly.

So how do you know how long you are safe?

Safe-use time - the time a chemical suit can be worn before permeated volumes of the chemical may reach levels that may cause harm - can be calculated. (see page 15)

This requires information on permeation rate (taking into account the effect of temperature), the toxicity of the chemical and duration and extent of possible contamination

However, PermaSURE<sup>®</sup> (see page 15) is a free downloadable tool that calculates safe use time for ChemMax<sup>®</sup> 3, ChemMax<sup>®</sup> 4 Plus and Interceptor<sup>®</sup> Plus coveralls against over 4.000 chemicals in seconds.



Graph of Permeation Rate Ø

**Chemical Protection** 

- · Most users believe the 'breakthrough' quoted in chemical permeation test results is at () - where the chemical is first identified "breaking through" the fabric.
- However, 'breakthrough', (more correctly called 'normalised breakthrough') is actually measured at the point when the RATE or SPEED that permeation is taking place reaches 1.0µg/Min/cm<sup>2</sup> - at 🖸 on the graph.
- At the point of breakthrough 🖸 therefore the chemical has already been permeating through the fabric since the point of first breakthrough at () and may have come into contact with the wearer. (duration of permeation is indicated by () on the graph).
- Given that the shaded area below the line represents the volume (per min per cm<sup>2</sup>) permeated through the fabric in that time, the question is "Will that volume cause harm?"
- The answer depends on the toxicity of the chemical. For chemicals that present a long term hazards such as carcinogens, this might be critical.

# Permeation test data and the problem of long term toxicity

Chemicals that present an immediate hazard - such as acids that burn or toxins that have an immediate effect are less problematic.

However, given that a chemical is permeating through the fabric before the test 'breakthrough' is reached, for users relying on test breakthrough as an indication of a safe use time, long term toxicity presents a real and possibly unrecognised risk.

If users wear a chemical suit on a regular basis to protect against such a chemical, under the impression (from permation test data) that NO chemical is permeating through the fabric, it is quite possible that they are coming into contact with small quantities of the chemical on a regular basis and over a long period of time.

If this is the case, whilst no indication of any problem is apparent on a day to day basis... only in the long term as health problems develop will the hazard become apparent.

If you rely solely on permeation test breakthrough to indicate safeuse you might be coming into contact with longer term toxicity chemicals on a regular basis... without even knowing it.



Protect Your People™

What is **PermaSURE** ?

Permeation test breakthrough is NOT when the chemical first breaks through the fabric and provides NO information on how long you are safe. (see page 14)

Permeation test data can be used for comparison of fabric perfomance but does not indicate safe-use time.





www.lakeland.com/europe

sales-europe@lakeland.com

sales-europe@lakeland.com

- Users that rely on permeation test data to indicate how long they are safe may be coming into contact with small amounts of the chemical. This could be critical in the case of highly toxic chemicals or chemicals with long term toxicity.
- To be safe: users need to calculate a safe-use time.

- PermaSURE® calculates safe-use times taking into account temperature and the toxicity thresholds of specific chemicals.
- PermaSURE® provides instant basic chemical hazard data and single-click links to detailed online safety data sheets.

# Type 5 & 6 Protection

Protect Your People<sup>®</sup>

SafeGard <sup>™</sup> GP

SafeGard <sup>™</sup> 76



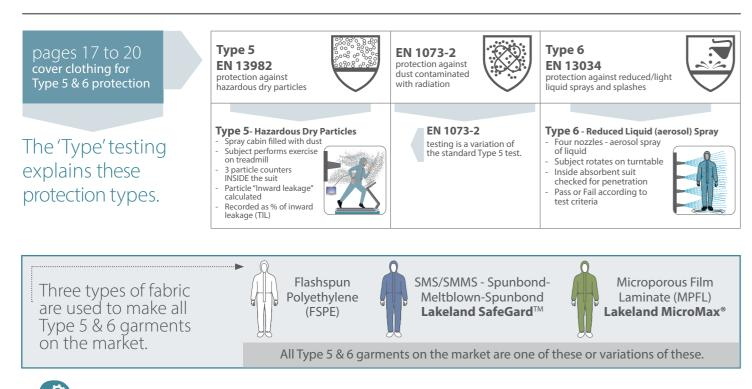
# comfort level.

Flex Cracking Trapezoidal Te Tensile Streng Puncture Resis Anti-Static (Surface Resist Seam Strengt \* according to EN 1149-5

Property

# Abrasion Resi

# Introduction: Clothing For Protection against Type 5 and 6 Hazards



# How do these fabrics compare? Three important factors can be considered:

Liquid Protection	Type 6 CE testing includes liquid repellency and penetration tests against four chemicals. In two of the four chemicals, Lakeland MicroMax <sup>®</sup> options achieve superior results than the closest alternative.	CE testing for Infectious Agents to EN 14126 includes tests against four types of contamination. In all four tests MicroMax <sup>®</sup> options achieve superior results and the highest class compared to the FSPE alternative, which is unclassified in the critical ISO 16604 test. (see page 21)
Physical Properties	Testing as part of CE certification allows comparise trapezoidal tear etc. In comparisons of the three fabric types Lakeland s choice compared to the alternative FSPE option in	
	Comfort is primarily a result of air permeability.	
Comfort and Breathability	Independent testing indicates the difference between MicroMax <sup>®</sup> and FSPE is minimal and close to zero. Both have very low air permeability. The Lakeland SafeGard <sup>™</sup> option has an air permeability over 10 times that of the alternatives and is the superior choice for a comfortable garment.	A common sense approach and simple 'home' tests clearly confirm both the low air-permeability of MicroMax® and FSPE and the superior air- permeability of SafeGard <sup>™</sup> . Where protection AND comfort are required, Lakeland Cool Suit® options provide the best of both MicroMax® and SafeGard <sup>™</sup> fabrics and may be the best choice available. (See pages 25-28)

# Type 5 and 6 garments can be selected on the basis of a combination of three factors:

3. Comfort and Breathability

For all three factors - Lakeland garments provide the best choice ...

sales-europe@lakeland.com





See centre pages for a flow chart quide to selection of chemical suits

www.lakeland.com/europe

www.lakeland.com/europe

sales-europe@lakeland.com











Entry level SMMS based hazardous dust (Type 5) and liquid aerosol (Type 6) protective coverall with high

• 45gsm SMMS fabric with high breathability and superior level of comfort. · Air permeability over 10 times that of flash-spun polyethylene or microporous film laminates.

• Double sided tape to zipper cover to allow safe and secure seal over the zip. · Air permeability negates generation of the bellows effect which on lowbreathable fabrics encourage penetration of particles through seams and closures (see page 18).

Physic	al Propertie	S
	EN Standard	CE Class
tance	EN 530	2
	ISO 7854	5
ar	ISO 9073	3
th	EN 13934	1
stance	EN 863	1
ance)	EN 1149-1	Pass* (<2.5 x 10 <sup>9</sup> Ω)
ı	EN 13935-2	3



For penetration and repellency against liquids see individual product data sheets.



# Breathable SMMS fabric with stitched and bound seams for superior comfort and protection.

 Constructed with 45gsm 4-layer SMMS fabric – double layer of melt-blown fibre ("MM") to enhance hazardous dust protection whilst maintaining high comfort level.

Seams are exterior stitched and bound with coated fabric to improve strength and particle filtration.

Fabric air-permeability is over 10 times greater than flash-spun

polyethylene and microporous film laminated resulting in much higher comfort level for users.

cal Properti	es
EN Standard	CE Class
EN 530	2
ISO 7854	5
ISO 9073	3
EN 13934	1
EN 863	1
EN 1149-1	Pass* (<2.5 x 10 <sup>9</sup> Ω)
EN 13935-2	3
	EN 530 ISO 7854 ISO 9073 EN 13934 EN 863 EN 1149-1

\* according to EN 1149-5



# SafeGard <sup>™</sup> 76 Diamant



SafeGard<sup>™</sup> 76 version with SMMS fabric and red bound seams. Specifically developed to meet the French Asbestos Industry regulations.

Stitched & Bound Seams UPE 5 UPE 6 EN 1073-2 EN 1149-5

- Constructed with 45gsm 4-layer SMMS fabric double layer of melt-blown fibre ("MM") to enhance hazardous dust protection whilst maintaining high comfort level.
- Seams are exterior stitched and bound in red with coated fabric to improve strength and particle filtration.
- · Fabric air-permeability is over 10 times greater than flash-spun polyethylene and microporous film laminated resulting in much higher comfort level for users.

Phys	ical Properti	es
Property	EN Standard	CE Class
Abrasion Resistance	EN 530	2
Flex Cracking	ISO 7854	5
Trapezoidal Tear	ISO 9073	3
Tensile Strength	EN 13934	1
Puncture Resistance	EN 863	1
Anti-Static (Surface Resistance)	EN 1149-1	Pass* (<2.5 x 10 <sup>9</sup> Ω)
Seam Strength	EN 13935-2	3



against liquids see individua



### Property Abrasion Resi

Flex Cracking Trapezoidal Te Tensile Streng Puncture Resi Anti-Static (Surface Resis Seam Strengt

Marning do not r

# Consider the 'Bellows Effect'

#### The best coverall for dust protection may not be what you think!

The 'Bellows Effect' occurs when a user wears a coverall constructed with fabric that has very low air permeability. As the wearer moves during activity, air is forced to move around inside the suit (walking is very much like the pumping action of bellows), creating constant pressure changes and short term pressure differentials between the inside and outside of the suit.

Differences in air pressure result in air flows, so air will flow both in and out of the suit using any route available. In a non-permeable fabric the only route is through stitch holes in seams and any other openings such as zip teeth, neckline and cuffs etc.

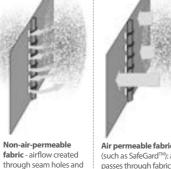
Thus dust particles are actively drawn into the garment.

For this reason a coverall with air-permeable fabric such as SafeGard<sup>™</sup>, may be a better choice for dust protection than other fabrics that have low air permeability.

See Lakeland's 'Guide to Type 5 & 6 Coverall Selection' for more detailed information on Type 5 & 6 garment comparison.



However, when a user wears a suit made from fabric with good particle filtration of particles yet also with good air permeability the 'bellows effect' does not occur; the air can pass through the material so no airflows are created through seam holes



dust drawn through

sales-europe@lakeland.com

seam.

Air permeable fabric . (such as SafeGard<sup>™</sup>): air passes through fabric: no airflow through seam holes; dust particles filtered by fabric





www.lakeland.com/europe

# MicroMax<sup>®</sup>





- at seams

# Property

Abrasion Resis Flex Cracking Trapezoidal Tea Tensile Strengt Puncture Resis Anti-Static (Surface Resista Seam Strength \* according to EN 1149-5

not rec



Type 5 & 6 Protection

# 

For penetration and repellency

Styles available: 428 For more information, see page 13 vailable in: White (with red seams)

duct data sheets

oMax<sup>®</sup> NS NUCLEAR roMax® NS oped for the Nuclea dustry. Features a clear wind he chest for viewing of a imeter or other monitoring clear Industry Standard EN 1073 as well as Type 5 & 6 nd EN 1149

🍦 Protect Your People<sup>®</sup>

MicroMax® NS











High quality microporous film laminate fabric provides superior liquid resistance against liquids, light oils and light sprays of liquid chemicals.

 Soft and flexible high quality microporous film laminate offers excellent combination of protection and comfort.

· High moisture vapour transmission rate allows escape of vapour to maintain comfort.

• Double sided tape to zipper cover to allow safe and secure seal over the zip. · Fabric passes all tests in EN 14126 infectious agent standard at the highest class. Certified to Type 5-b and Type 6-b.

Phys	ical Properti	es
	EN Standard	CE Class
stance	EN 530	2
	ISO 7854	4
ar	ISO 9073	2
th	EN 13934	1
stance	EN 863	1
tance)	EN 1149-1	Pass* (<2.5 x 10 <sup>9</sup> Ω)
h	EN 13935-2	3



For penetration and repellency against liquids see individual product data sheets

Styles available: 428, L428, 414. 414, 412, 101, 024, 020, 022,

For more information, see page 13

Available in: White Orange

022NS, 022ANS, 023NS

\* according to EN 1149-5

Warning: whilst the MicroMax® NS fabric is tested against penetration of infectious agents and certified to EN 14126, we with stitched seams to be used against biological hazards. Sealed seam ga do not recommend garments with stitched MicroMax® TS (see page 20) should be used.



# Unique microporous film laminate with 'rip-stop' scrim between layers for added strength and durability.

Addition of unique scrim results in highest tear strength in its class -

tougher and more durable for more demanding environments.

Stitched and bound exterior seams to enhance strength and particle filtration

Soft and flexible high quality microporous film laminate offers excellent combination of protection and comfort.

High moisture vapour transmission rate allows escape of vapour to maintain comfort.

· Fabric passes all tests in EN 14126 infectious agent standard at the highest class. Certified to Type 5-b and Type 6-b.

Non-linting film surface combined with taped seams makes MicroMax® ideal for many clean room applications.

Physi	cal Properti	es
	EN Standard	CE Class
tance	EN 530	1
	ISO 7854	5
ar	ISO 9073	3
th	EN 13934	1
tance	EN 863	2
ance)	EN 1149-1	Pass* (<2.5 x 10 <sup>9</sup> Ω)
1	EN 13935-2	3

Styles available: 428, L428, 414, L414 For more information, see page 13 Available in: White For penetration and repellency

against liquids see individual duct data sheets

Warning: whilst the MicroMax® fabric is tested against penetration of infectious agents and certified to EN 14126, we do t recommend garments with stitched seams to be used against biological hazards. Sealed seam garm croMax<sup>a</sup> TS (*see page 20*) should be used.

# MicroMax<sup>®</sup> NS Trine



# Type 5 & 6 protective coverall with rear sleeve for harness lanyard.

- · Allows harness and lanyard to be worn inside coverall.
- · Protects harness and lanyard from damaging liquids, paints and chemicals - reduces costs.
- Lanyard sleeve folds away neatly in rear pouch when not in use.
- Velcro fastened lanyard sleeve for easy fitting.
- · Tested at SATRA fall-arrest rig: garment remains intact when a fall incident occurs, maintaining protection for wearer.

Phys	ical Properti	es
Property	EN Standard	CE Class
Abrasion Resistance	EN 530	2
Flex Cracking	ISO 7854	4
Trapezoidal Tear	ISO 9073	2
Tensile Strength	EN 13934	1
Puncture Resistance	EN 863	1
Anti-Static (Surface Resistance)	EN 1149-1	Pass* (<2.5 x 10 <sup>9</sup> Ω)
Seam Strength	EN 13935-2	3
* according to EN 1149-5		

SATRA www.lakeland.com/europe/blog/cat/ videos/post/mmnstrine/



Type 5 & 6 Protection



Microporous film laminate fabric with stitched and taped seams for enhanced Type 4 protection

- Addition of taped seams to MicroMax<sup>®</sup> NS coverall lightweight and flexible coverall for heavier Type 4 sprays of liquids.
- Fabric passes all tests in the EN 14126 infectious agent standard. Added taped seams makes MicroMax® TS suitable for many medical, pharmaceutical and biological applications.
- Soft and flexible high quality microporous film laminate offers excellent combination of protection and comfort.
- High moisture vapour transmission rate allows escape of vapour to maintain comfort.

Physical Properties				
Property	EN Standard	CE Class		
Abrasion Resistance	EN 530	2		
Flex Cracking	ISO 7854	4		
Trapezoidal Tear	ISO 9073	2		
Tensile Strength	EN 13934	1		
Puncture Resistance	EN 863	1		
Anti-Static (Surface Resistance)	EN 1149-1	Pass* (<2.5 x 10 <sup>9</sup> Ω)		
Seam Strength	EN 13935-2	3		
* according to EN 1149-5				

Styles available: 428, L428, 414, L414, 412, 101, 024, 020, 022, 022NS, 022ANS, 023NS For more information, see page 13



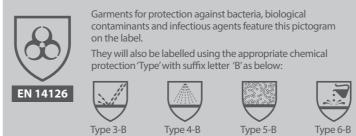
For penetration and repellency against liquids see individua product data sheets

Protect Your People™

# Understanding EN 14126 infectious agent protection

Protection against infectious agents is a vital issue - not only in medical applications such as in hospitals and accident attendance - but also in emergency response projects such as the Ebola relief effort during the major outbreak in 2014-15.





# Construction and Seam Requirements

EN 14126 makes no other seam or construction requirements beyond those standard in the different garment types - Type 3, Type 6 etc.

However, we would recommend that all garments for use in applications involving biological or infectious agents should be at least Type 4 and be constructed with sealed seams to ensure no penetration can occur through the stitch holes that are inevitable with any stitched seam garment. This might be critical in applications involving highly dangerous viruses such as Ebola.

#### The importance of donning and doffing

Donning and especially doffing of a suit is vital in all chemical protective applications - but especially so in infectious agent protection.

When operatives emerge from a critical area they cannot yet relax. The outside of the garment may be contaminated with infected liquids and great care must be taken not to touch any infected area; gloves must be the last to be removed and garments should ideally be removed by a suitably protected colleague, 'peeling' from the top down so any contamination on the outside ends up on the inside of the removed suit bundle.

www.lakeland.com/europe



We recommend a written donning and doffing procedure following a risk assessment with training for operatives. You can see a video of a donning and doffing procedure on the Lakeland website - www.lakeland.com.

Application Example	Critical Test within EN 14126
Emergency Relief effort for Ebola Outbreak - Front line medical staff	With a highly dangerous bacteria transmitted in blood and body fluids it is critical to select a garment that achieves a high class in ISO 16604 test.
Hospital Cleaning staff - involved in cleaning contaminated surfaces and equipment.	Subject to the biological hazard, a high class in the ISO 22610 test might be appropriate.

# MicroMax<sup>®</sup> TS



EN 14126 contains four relevant, classified tests (and not five as some claim) Five tests are listed, but the first (ISO 16603) is purely used to indicate a starting point for conducting the 'real' test for protection against infected blood and body fluids, ISO 16604.

The classification table for this relates ONLY to the ISO 16604 test; there is NO CLASSIFICATION for EN 16603 and claiming such classification is meaningless; it is not a test that indicates any proof of protection.

Comments

etic blood to indicate the

which strike-through is likely reparation for The ISO/FDIS

proceire	les	STS I	list	ted in EIN 141	26	
proceire	Stand	dard		Description	Classes	
FDIS 16603 ISO 16604 test None to occur 16604 test	ISO/ FDIS 16	6603		Screening test for ISO 16604 test	None	Uses synth pressure a to occur ir 16604 test <b>any level</b>

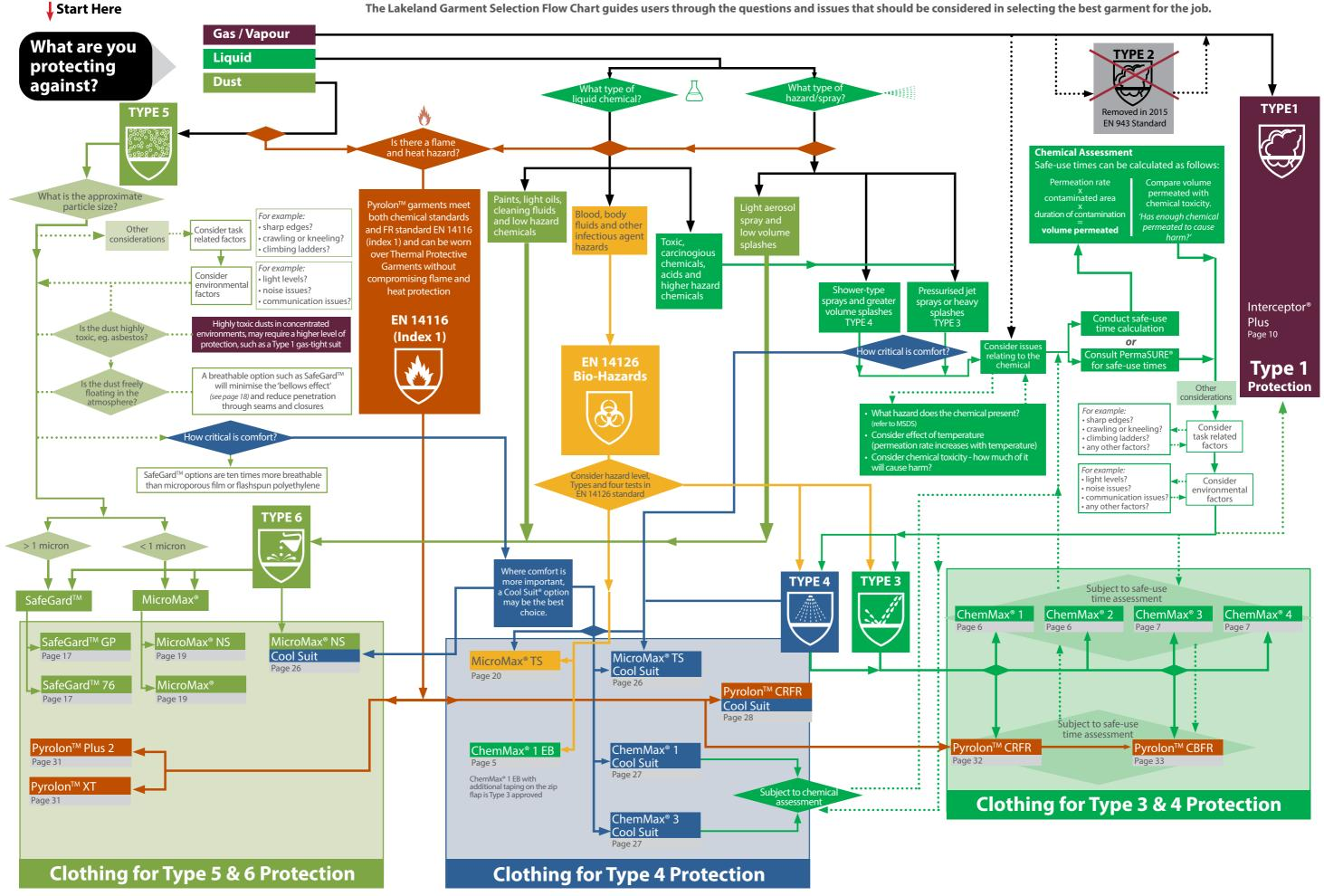
1015 10005	150 10004 (65)		16604 test. This test does not indicate any level of protection.
ISO/ FDIS 16604	Protection against blood and body fluids	1 to 6 (6 is highest)	Uses a bacteriophage to measure the pressure at which a body fluid such as blood will penetrate through the fabric. Class 6 is equivalent to passing the test under a pressure of 20kPa.
ISO/ DIS 22610	Protection against mechanical contact with contaminated surfaces	1 to 6 (6 is highest)	Measures the protection against mechanical contact with contaminated surfaces by a light mechanical rubbing of the fabric. Class 6 corresponds to no penetration after 75 minutes.
ISO/ DIS 22611	Protection against biologically contaminated aerosols	1 to 3 (3 is highest)	Measures protection against penetration by a contaminated aerosol spray. Level 3 corresponds with a penetration of less than 0.001%.
ISO/ DIS 22612	Protection against contaminated solid particles	1 to 3 (3 is highest)	Measures penetration of particles by dusting a fabric sample held on a vibrating plate with a small amount of contaminated powder. Class 3 is the equivalent of less than 10 particles penetrating.

The above four tests (excluding the first listed which is not an indicative test) indicate a garment fabric's effectiveness in resisting penetration of bacterial contaminants in various hazard types - contaminated blood, contaminated particles, aerosols etc - giving a classification for each of 1 to 6 or 1 to 3.

For users, it is important not just to confirm a garment is certified to EN 14126, but also to assess the classification of different tests according to the requirements of their specific application - such as in the examples shown:

Protect Your People™

The Lakeland Garment Selection Flow Chart guides users through the questions and issues that should be considered in selecting the best garment for the job.



Selection of the best garment for the job involves consideration of more than whether protective clothing is certified to the correct standard, but should include consideration of wider issues that may not be specifically dealt with by standards.

The Lakeland Garment Selection Flow Chart is for Guidance only and provides no guarantee that a garment is suitable for any specific application. It is always the final responsibility of the user to ensure a garment is suitable for the applications.

# Applications and Certification chart

d Standards?     ChemMax® 2       d standards?     Type 1       eraip flap securely taped up. orics are tested to EN 14126 we semis for this type of protection.     ChemMax® 4 Plus       fis     Type 1     EN 943       fis     Type 3     EN 14605       fis     Type 4     EN 14605       fis     Type 5     EN 13034       fis     Type 6     EN 13034       fis     Type 15     EN 1013-22       fis     EN 1013-22     C       fis     EN 11612     C       fis     EN 1116     C       fis     EN 11612     C	SafeGard® GP       SafeGard® GP       SafeGard® CP	ChemMax® 1 EB         MicroMax® 1 EB         MicroMax® 1 EB         MicroMax® 1 Cool Suit	<ul> <li> <li> <li></li></li></li></ul>		2     <     <     <              3
ChernMax* I:Ba chieves Type 3 only with the zip flap securely taped up.       ChernMax* of MicroMax* NS fabrics are tested to EN 14126 we         Of not recommend garments with sitched seams for this type of protection.       Tope 2         and Vapour Protection       Type 1         and Vapour Protection       Type 1         and Vapour Protection       Type 1         and Vapour Protection       Type 2         Wondeleted       N         and Vapour Protection       Type 3         EX Vapour Protection       Type 4         EX Vapour Protection       Type 5         Earl Industry: Protection       Type 6         Earl Industry: Protection       EN 13034         Earl Industry: Protection       EN 11605         Idea Flame Spread       EN 11605         Earl Industry: Protection       EN 13034         Idea Flame Spread       EN 14605         Idea Flame Spread       EN 14116         Idea Flame Spread       EN 14116         Idea Flame Spread       EN 14116         It de flame Spread       EN 150255         It de flame Spread - Procedure A       Code A1	SafeGard® 76       SafeGard® 76       SafeGard® 76       SafeGard® 76       SafeGard® 76	MicroMax®TS       MicroMax® TS       MicroMax® TS   <		5 < < < > < < < < < < < < < < < < < < <	
Type 1         EN 943         Type 1 <i>Type 2 Now deleted Type 3</i> EN 14605             Type 3         EN 14605              Type 4         EN 14605               Type 5         EN 14605                Type 6         EN 13982 <t< td=""><td></td><td></td><td></td><td></td><td></td></t<>					
Type 1         EN 943         Type 2         Now deleted         Now           Type 2         Now deleted              Type 3         EN 14605              Type 4         EN 14605              Type 5         EN 14605              Type 6         EN 13032               Type 6         EN 1073-2               EN 1073-2         EN 1073-2                EN 1073-2         EN 11612					
Type 2         Now deleted         No< No< No         No< No         No <thn< td=""><td>Image: Second second</td><td></td><td></td><td></td><td></td></thn<>	Image: Second				
Type 3         EN 14605         C           Iype 4         EN 14605         C         C           Type 5         EN 13982         C         C           Type 6         EN 13034         C         C           Type 6         EN 13034         C         C           EN 1073-2         EN 13034         C         C           EN 1073-2         EN 1073-2         C         C           EN 1073-2         EN 11612         C         C           EN 11612         EN 11612         C         C           EN 11612         EN 11612         C         C           EN 11612         EN 11612         C         C         C           EN 11612         EN 11612         C         C         C         C           EN 11612         EN 11612         C         C         C         C         C           EN 11612         EN 11612         C         C         C         C         C         C         C         C           EN 11612         E         E         E         E         C         C         C         C         C         C         C         C         C         C         C<					
Type 4         EN 14605         K           Type 5         EN 13982         K           Type 6         EN 13034         K           Type 6         EN 13034         K           EN 137-2         EN 13034         K           Type 6         EN 13034         K           EN 1073-2         EN 1073-2         K           EN 1073-2         EN 1073-2         K           EN 1073-2         EN 11612         K           EN 11612         K         K           EN 11613         K         K           EN 11613         K         K           EN 11613         K         K           EN 11613         K				>>> 2	
Type 5         EN 13982         K           Type 6         EN 13034         K         K           Type 6         EN 1073-2         K         K           EN 1073-2         EN 1073-2         K         K           EN 1073-2         EN 1073-2         K         K           EN 1073-2         EN 11612         K         K           Code A1         ISO 15025         K         K           B (1-3)         ISO 9151         K         K           C (1-4)         ISO 9121         K         K	\     \       \     \       \     \       \     \       \     \       \     \       \     \       \     \       \     \       \     \       \     \       \     \       \     \       \     \       \     \       \     \				
Type 6 Code A1 Code A1 Code A2 B (1-3) C (1-4)	\     \       \     \       \     \       \     \       \     \       \     \       \     \       \     \       \     \       \     \       \     \       \     \       \     \       \     \       \     \       \     \	>     >       >     >       >     >       >     >       >     >       >     >       >     >       >     >       >     >       >     >       >     >       >     >			
Code A1 Code A1 Code A2 B (1-3) C (1-4)	\       \ <t< td=""><td></td><td></td><td>&gt; &gt; &gt; 5</td><td></td></t<>			> > > 5	
Code A1 Code A1 Code A2 B (1-3) C (1-4)				> > > 5	
Code A1 Code A1 Code A2 B (1-3) C (1-4)				> > > 5	
Code A1 Code A2 Code A2 B (1-3) C (1-4)				///	
Code A1 Code A2 B (1-3) C (1-4)				> > 5	
Code A2 B (1-3) C (1-4)				> 5	
B (1-3) C (1-4)				5	
C (1-4)				BI BI B3	
			C	C4 C4 C4	
Heat Resistance - Molten Aluminium Splash D (1-3) ISO 9185				D1 D3	
Heat Resistance - Molten Iron Splash E (1-3) ISO 9185				E1 E1	E3
Heat Resistance - Contact Heat F (1-3) ISO 12127-1				F1 F1 F3	F1
Welding and Allied Processes EN 11611 EN 11611				>	>
Arc Flash Heat Protection - Box Method Class 1-2 EN 61482-1-2					2 2
Arc Flash Heat Protection - Open Arc ATPV EN 61482-1-1					43 16
Protection against Infectious Agents EN 14126 / / / /	$\nabla \nabla$	>			
Resistance against Contaminated Liquids Under Pressure Class 1-6 ISO 16604 6 6 6 6	6 6 6	6 6 Cool Suits <sup>®</sup> not			
Resistance against Liquids due to Mechanical Contact with Contaminated Surfaces 3 3 3 3 3 3 3	3 3	3 3 recommended for Infectious agent			
Resistance to Contaminated AerosolsClass 1-3ISO 2261133333	3 3 3	3 3 protection			
6 6	6 6	6 6			
ce (<2.5x10°ohms)		<pre>&gt; / / / /</pre>	> > >		
Anti-Static Clothing - Charge Decay EN1149-3			>		>
Hi-Visibility Garments EN 20471					>
Protection against Rain EN 343					>
Seam Type					
Serged (Overlock Stitch)			>	<ul><li>/</li><li>/</li></ul>	>
Stitched and Bound	>				
Stitched and Taped (Outer Side)		<pre>&gt; </pre>	>		>
Stitched and Taped (Both Sides)					

sales-europe@lakeland.com



roMax<sup>®</sup> TS Cool Sui

www.lakeland.com/europe

www.lakeland.com/europe

# Introduction: The Cool Suit<sup>®</sup> Principle - Breathable Protection

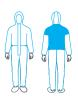
# What makes a protective coverall comfortable?

What Cool Suit® variations are available?

Claimed Moisture Vapour Transmission Rate(MVTR) is not air-permeability or true breathability and has only a very limited effect on comfort.

Comfort needs air-permeability Fabrics with an effective barrier cannot also feature high air permeability.

You can have an effective barrier or high air permeability... but not both



\_akeland Cool Suits are a coverall desigr

Air can circulate in and out of the coverall through the breathable panel, keeping the wearer more cool and comfortable.

> In the case of Type 4 Chemical Protective Cool Suits<sup>®</sup>, the breathable panel is protected by a cover sealed at top and the sides and left open at the bottom.



Type 4 Cool Suit Protection: Most chemical protective applications are Type 4 and NOT Type 3. Distinguishing between the two can have benefits in terms of comfort and cost. See Lakeland 'Guide to Chemical Suit Selection for more info.



# MicroMax<sup>®</sup> NS Cool Suit



Microporous film laminate Type 5 & 6 protective coverall with breathable rear panel & bound seams.

Bound seams

- Superior quality MicroMax® NS microporous film laminated fabric: excellent barrier to light splashes and sprays of liquids covering critical parts of the body.
- Effective barrier against hazardous dusts.
- Breathable SafeGard<sup>™</sup> GP rear panel offers air permeability of 43 cubic feet per minute for wearer comfort.
- Bound seams offers additional protection against dust and liquid ingress and superior strength and durability... effective and cost effective.
- Breathable coverall reduces the 'bellows effect' (see page 18) the tendency to create 'sucking' of air and dust particles in through seam holes, cuffs, ankles and zip.
- Combination of blue and white offers distinctive coverall for visibility.

Physical Properties				
Property	EN Standard	CE Class		
Abrasion Resistance	EN 530	2		
Flex Cracking	ISO 7854	4		
Trapezoidal Tear	ISO 9073	2		
Tensile Strength	EN 13934	1		
Puncture Resistance	EN 863	1		
Anti-Static (Surface Resistance)	EN 1149-1	Pass* (<2.5 x 10 <sup>9</sup> Ω)		
Seam Strength	EN 13935-2	3		
Results refer to main body fa	bric			

\* according to EN 1149-5



Cool Suits®

For chemical penetration and permeation test results. mical Suit Selection Guid

# ChemMax<sup>®</sup> 1 Cool Suit

Section Protect Your People™



The ChemMax<sup>®</sup> 1 Cool Suit uses the unique Type 4 Cool Suit<sup>®</sup> design with Lakeland's lightweight and flexible ChemMax<sup>®</sup> 1 chemical suit fabric to produce a chemical splash suit that features improved comfort over standards chemical suits.



- Suitable for protection against a broad range of hazardous chemicals in applications with Type 4 splashes and sprays\*

roperty Abrasion Resistance -lex Cracking

Trapezoidal Tear ensile Strength Puncture Resistan Anti-Static Surface Resistance Seam Strength Recults refer to main

SafeGard® GP inform \* according to EN 1149-5

\* Note : ChemMax® Cool Suits are for Type 4 applications only. The co where there is a possibility of a chemical being sprayed or splashed under the rear flag and so the garment should not be

# MicroMax<sup>®</sup> TS Cool Suit



Stitched & Taped Seams Type 49


Microporous film laminate coverall with taped seams and covered breathable rear panel.

- MicroMax<sup>®</sup> TS version of the Cool Suit for enhanced, lightweight Type 4 comfort.
- Breathable and comfortable Type 4 protection.
- Critical garment areas the torso front, arms, legs and hood use MicroMax® NS fabric and taped seams for superior protection
- Rear breathable panel is covered by a flap of MicroMax<sup>®</sup> NS fabric - sealed at top and sides.
- · Lower panel edge left open to allow circulations of air inside and out
- · White with orange rear panel and taped seams for easy identification.

Phys	0		
Property	EN Standard	CE Class	
Abrasion Resistance	EN 530	2	1 / 44 / /
Flex Cracking	ISO 7854	4	6 66
Trapezoidal Tear	ISO 9073	2	
Tensile Strength	EN 13934	1	
Puncture Resistance	EN 863	1	
Anti-Static (Surface Resistance)	EN 1149-1	Pass* (<2.5 x 10 <sup>9</sup> Ω)	
Seam Strength	EN 13935-2	3	
Results refer to main body	fabric		

Styles available: C428 more information, see page 13 Available in: White

> For chemical penetration and permeation test results. ee Chemical Suit Selection Guide



The ChemMax<sup>®</sup> 3 Cool Suit uses the unique Type 4 Cool Suit<sup>®</sup> design using Lakeland superior protection ChemMax<sup>®</sup> 3 chemical suit fabric to produce a high barrier chemical splash suit that features improved comfort over standard chemical suits.



ChemMax<sup>®</sup> 3 Cool Suit

Page 26

- Grey fabric with orange seams and knee pads and rear panel for easy identification. The 'bellows effect' (see page 18) assists in ensuring effective circulation of air. Stitched and taped seams for effective protection.
- Multi-layer coextruded polymer fabric for superior chemical barrier and a smooth and flexible finish with no 'pinched' bond points. Suitable for protection against a broad range of hazardous chemicals in applications with

Property Abrasion Resistanc Flex Cracking rapezoidal Tear Tensile Strength Puncture Resistance Anti-Static (Surface Resistance Seam Strength Results refer to main afeGard® GP infor according to EN 1149-5









- ChemMax® 1 coverall with a breathable rear panel covered by a ChemMax® 1 flap sealed at top and sides and with an open overlapped flap at the bottom to allow free circulation of air inside and outside the suit.
- Yellow fabric with green seams.
- The 'bellows effect' (see page 18) assists in ensuring effective circulation of air.
- · Stitched and taped seams for effective protection.
- · Fabric is light and flexible to improve comfort further.

hysical Properties				
	EN Standard	CE Class		
e	EN 530	2		
	ISO 7854	1		
	ISO 9073	3		
	EN 13934	2		
e	EN 863	2		
e)	EN 1149-1	Pass* (<2.5 x 10°Ω)		
	EN 13935-2	4		
ndy fabric. For properties of breathable panel see				

For chemical permeation test results: See Chemical Suit Selection Guide

Styles available: EMNC428

For more information, see page 1

Available in: Yellov



- ChemMax® 3 coverall with a breathable rear panel covered by a ChemMax® 3 flap sealed at top and sides and with an open overlapped flap at the bottom to allow free circulation of air inside and outside the suit.
- ChemMax<sup>®</sup> 3 fabric works with the PermaSURE<sup>®</sup> app for easy calculation of real-world safe use times (see page 14-15)
- Type 4 splashes and sprays\*

ysical Properties				
	EN Standard	CE Class		
2	EN 530	6		
	ISO 7854	1		
	ISO 9073	4		
	EN 13934	3		
5	EN 863	2		
)	EN 1149-1	Pass* (<2.5 x 10 <sup>9</sup> Ω)		
	EN 13935-2	4		
dy fabrio on.	. For properties of breat	hable panel see		



: ChemMax® Cool Suits are for Type 4 applications only. The covered applications only. The covered breathable rear panel has a much lower chemical barrier than the main bod d in any application where there is a possibility of a chemical being sprayed or splashed under the rear flap.

# Cool Suits®

# Pyrolon<sup>™</sup>CRFR Cool Suit



The Pyrolon™ CRFR Cool Suit combines the FR properties of Pyrolon™ with the innovative and comfortable Type 4 Cool Suit design and chemical protection of the Pyrolon™ CRFR. A chemical suit certifed to FR standard EN 14116-Index 1... the fabric will not ignite and burn.



- Pvrolon<sup>™</sup> CRFR coverall with a breathable rear panel of Pyrolon<sup>™</sup> Plus 2 (see page 31) covered by a Pyrolon<sup>™</sup> CRFR flap sealed at top and sides and with an open overlapped flap at the bottom to allow free circulation of air inside and outside the suit.
- Orange fabric with grey seams, rear flap and kneepads for easy identification
- The 'bellows' effect (see page 18) assists in ensuring effective circulation of air.
- Stitched and taped seams for effective protection.
- Fabric is soft, light and flexible to improve comfort further.
- Suitable for protection against a broad range of hazardous chemicals in applications with Type 4 splashes and sprays\*
- Intrinsic anti-static properties with low surface resistance that do not wear off with use so combined with FR properties Pyrolon<sup>™</sup> CRFR is an excellent choice for applications in explosive atmospheres or where contact with flame is a possible hazard.

Physical Properties				
Property	EN Standard	CE Class		
brasion Resistance	EN 530	6		
lex Cracking	ISO 7854	3		
rapezoidal Tear	ISO 9073	2		
ensile Strength	EN 13934	3		
uncture Resistance	EN 863	2		
nti-Static Surface Resistance)	EN 1149-1	Pass* (<2.5 x 10°Ω)		
eam Strength	EN 13935-2	4		
pplies to main body only. For prop formation. * Note : The Pyrolon C overed breathable rear panel has ody fabric and so the garment sho possibility of a chemical being sp	RFR Cool Suits is for Type 4 a much lower chemical bo puld not be used in any ap	applications only. The wrier than the main plication where there is		
according to EN 1149-5				



test results: See Chemical Suit Selection Guide

# Understanding Anti-Static in Limited Life Coveralls

ATTENTION

WEAR

**GROUNDING DEVICES** 

AT ALL TIMES

THIS AREA CONTAINS SENSITIVE ELECTRONIC

DEVICES

Disposable coveralls are commonly marked with the anti-static pictogram to indicate that the garment is 'anti-static'. But what does this actually mean? Does it guarantee the garment meets the specific requirements of your application?

#### What does 'anti-static' mean?

Static is electricity that builds on surfaces as a natural consequence of movement and friction. Synthetic materials, such as the thermoplastics

commonly used to make disposable clothing, are particularly disposed to this. Fabric will develop a static charge which will always try to move towards an opposite charge such as the earth and will seek the quickest route to get there. In some cases, should the charge build sufficiently, it will "jump" across a space to an oppositely charged surface in the form of a spark.

If this happens in an environment with flammable fumes, vapours or dust, it could ignite the explosive atmosphere. The purpose of "anti-static" clothing is to avoid or at least reduce the probability - of this happening.

#### What does 'anti-static to EN 1149' mean?

EN 1149 is the CE standard that defines and classifies anti-static clothing. It consists of 5 parts. The first three of these are test standards to measure anti-static properties. Part 5 details garment requirements, so clothing is certified to EN 1149-5, having been tested to at least one of the other parts...

Part 5 states that protective clothing should meet requirements measured either in: Part 1 (Surface Resistance - the tendency to allow



Part 3 (Charge Decay - the tendency to allow a charge to decay from a point on it's surface)

a charge to dissipate across its surface)

The majority of single-use protective clothing is tested according to Part 1: Surface Resistance.\*

The requirements if tested to Part 1 are that the fabric should have a maximum surface resistance of 2.5 x 10° Ohms ('Ohms' being a measurement of electrical resistance) when tested after being pre-conditioned for 24 hrs at a temperature of 23(+/-1)°C and a relative humidity of 25(+/-5)%.

So the anti-static pictogram on a garment tells you only that one sample of the fabric, on one occasion, under laboratory test conditions and with the specified pre-conditioning, showed a surface resistance of less than 2.5 x 10<sup>9</sup> Ohms. It tells you nothing more and nothing less.

#### Why is the requirement set at a maximum of 2.5 x 10° ohms?

This is a very good question; why is this level of surface resistance the "cut-off" point? It suggests that a surface resistance above this will result in an incendiary spark, and one below this will not.

There is some uncertainty over the origin of this figure. However, given the variety of circumstances and environments that might occur, it seems unlikely that the dividing line between "spark or no spark" could be as clear or simple as this. More likely this is a question of probabilities; at some point it has been determined that this is a suitable cut-off point that reduces the likelihood of a static spark sufficiently for most normal circumstances. \*2

# Understanding Anti-Static in Limited Life Coveralls

#### How is this achieved?

The property of a material to conduct electricity (i.e. allow it to travel through or across it) is its "conductivity". The opposite (i.e. its tendency to RESIST) is its "resistance" or "resistivity". The purpose of clothing being "anti-static" is to reduce its resistance so that any electrical charge that develops can dissipate through or across the material and to earth harmlessly, without jumping to another surface and without an incendiary spark.

In woven fabrics the usual method is to include threads of a conductive fibre such as carbon in the weave. Any charge then readily travels along this conductive fibre. This can normally be seen as a dark coloured grid in such fabrics. However this would be too difficult and/or costly to do in disposable nonwoven fabrics and films so a different method has been developed.

Water is highly conductive. Thus a chemical treatment that is moisture absorbent is applied to the whole surface of the fabric at the manufacturing stage. When the garment is in use this absorbs moisture from the atmosphere, holding a thin film on the surface. This film is conductive and so allows a charge to readily "dissipate" and, provided it has a route, go to earth harmlessly

#### Why the pre-conditioning?

The requirement for pre-conditioning of the fabric at a relative humidity of 25% is important. 25% is a very low humidity - unusually low - that only rarely occurs naturally. In the majority of locations globally, humidity is likely to be in excess of 50% and probably closer to 100%. Given that the anti-static treatment relies on absorbing moisture from the atmosphere, the implication is that in most cases the treatment will be much more effective than in the test (because in most cases more moisture is available) so surface resistance will be much lower than indicated by the test. In other words, there is a wide safety margin built into the standard.



What does this mean in the real world? What practical steps can be taken to better manage anti-static and explosive atmosphere risks?

Three issues are critical in assessing the consequences for users of chemical suit that are "anti-static:-

#### a. Garment 'anti-static' relies on surface resistance and allowing a charge to go to earth harmlessly

However, in order for it to 'go to earth' it needs a route to get there and users must consider how this is ensured:

- i. One of the best routes is through the human body (we are mostly made of water) but this relies on the surface of the coverall being constantly in contact with the wearer's skin – perhaps at the wrists or ankle
- ii. It also relies on the assumption that neither the wearer's footwear nor the floor is insulating; either would prevent the charge going anywhere.
- iii. Alternatively, choose a garment with attached socks which, when worn over the wearers normal footwear will ensure the fabric remains in constant contact with the floor (again, assuming the floor is not insulated!)
- iv. Finally, if feasible, in some cases it may be appropriate to maintain a conducting cable with one end clipped to the coverall and the other to a known grounding point.
- b. The required level of anti-static of a fabric (i.e. its surface resistance) is achieved through a topical treatment on the fabric surface

The topical treatment is essentially a weak surfactant or detergent that is moisture absorbent. However, any topical treatment will fade, wear or rub off over time. So if anti-static properties are critical, management of the process and use might be important

i. Limit the time that coveralls are used. If use time is long, consider more

regular changing to a new suit, especially if the application involves higher than normal abrasion of the suit or rubbing on other surfaces

- ii. Avoid continuing use of damaged suits; leaving aside the fact that a damaged suit is not protecting the wearer, an electrical charge cannot jump across a
- iii. Do not re-use suits and definitely never wash and re-use them. Washing will remove the anti-static treatment.
- iv. There is little known evidence of how long anti-static treatments last on stored coveralls. However, good practice would suggest avoiding use of older coveralls on which the treatment may have faded, and choose garments packed in sealed bags rather than ones that merely have tape at the bag opening. Also do not un-pack garments until they are to be worn.



#### c. The EN 1149-1 test is conducted under laboratory conditions generally more stringent than the real world

The fact that fabric is pre-conditioned at a relative humidity of 25% means that generally garments will actually be used in humidity's much higher than this. So n most cases the surface resistance will be lower (i.e. the anti-static properties 'better") than indicated by the test. However, if anti-static is critical in an application there are practical steps that users can take to minimise risk:-

- i. Consider monitoring humidity in the work area. Clearly if humidity is very low the risk is higher so avoidance of particular tasks might be appropriate where possible
- ii. If possible, in indoor work areas, during dry spells or in dry areas, consider using humidifiers to ensure the humidity is maintained at a high level. This ensures the anti-static treatment has more moisture available to work more effectively

#### Finally... Don't use Standard Disposables!!!

In areas where explosion is a high risk, and given the uncertain nature of anti-static properties of disposable coveralls, the wise choice might be to not use this type of standard coveralls but to choose a more specialist option:

- i. Pyrolon<sup>™</sup> coveralls (see pages 30 to 33) offer protection through Types 3 to 6, are flame retardant to EN 14116 (Index 1) AND because of the unique fabric construction, have intrinsic anti-static properties and generally low Surface Resistance.
- ii. In extreme cases consider using specialist anti-static clothing that uses woven fabric with carbon fibre thread to maintain high conductivity and low resistance.

#### Conclusion

Anti-static properties and requirements of disposable coveralls is a confusing and difficult area. Perhaps more than most areas of PPE this is a case of minimising risk rather than guaranteeing protection. However, with greater understanding there are practical steps that can be taken in the selection and use of garments along with the management of the task and work area, that ensure risk is kept to a minimum.

#### Notes

- Part 2 is a test to measure "vertical resistance" the tendency to allow a charge to pass THROUGH the fabric. Part 4 is intended to be a test method for whole garments but this has not been successfully established at the time of publication
- It is notable that several other local standards, such as the UK DSEAR regulation (derived from the European ATEX directives) and the German standard BGR 132 relating to equipment for use in explosive atmospheres, whilst not specifically relating to protective clothing both indicate that EN 1149-5 is the best indicator of garment suitability. In the case of BGR 132 it also defines a surface resistance that is less stringent than EN 1149-5. In addition the US has a similar test method, but the preconditioning is done at a relative humidity of 50%, making it "easier" to achieve a pass. This suggests that EN 1149-5 is the most stringent and "best" assessment in use

# Pyrolon<sup>™</sup> Plus 2



# Introduction: Why Use Pyrolon<sup>™</sup>?

Many applications require **both** thermal protection **and** chemical protection. How do you safely provide both?



## Why is wearing standard chemical suits over thermal protective garments a hazard?

Currently users often wear a Thermal Protective Garment (TPG) certified to EN 11612 for flame/heat protection and wear a standard chemical suit OVER it for the required liquid or dust protection.

This creates a HAZARD!

and in contact with flames will ignite and burn Being thermoplastic they melt and Why? transferring heat energy to the skin beneath and to other surfaces, thus potentially spreading the fire.

Standard disposable suit fabrics are based on polypropylene/polyethylene In a flash fire situation this Even in the case of drip, adhering to the TPG fabric below, will dramatically increase contact with a small the heat energy contacting flame, a standard

chemical suit fabric may

ignite and cause burns.

compromise thermal protection.

the skin and thus the

incidence of body burn.

## How do FR standards EN 14116 and EN 11612 standards differ?



**EN 11612** is the standard for measuring PROTECTION against different types of heat; convective, radiant, contact etc (see page 38).



**EN 14116** does not indicate any PROTECTION against flames or heat but is to indicate a fabric's flammability - the tendency to ignite and burn in contact with flame.

For Flame & Heat Protection a Thermal Protective Garment (TPG) certified to EN 11612 should be worn.

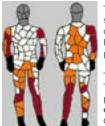


EN 14116 Index 1 garments can be worn over a TPG without compromising

#### What is Thermal Mannequin Testing and how do different garment types perform?

Thermal Mannequin Testing provides a method of assessing the effectiveness of heat protective workwear by using a thermal mannequin (a mannequin covered in heat sensors) and simulating flash fires.

sales-europe@lakeland.com



This test produces a body map showing Predicted 2nd and 3rd	Туре 3 & 4
degree burns and so indicates how effectively a garment	Tests show P
protects the wearer.	Type 5 & 0
The table indicates how different	coverall
Type 3 & 4 and Type 5 & 6 suits	tests
perform in this test when worn	
over a Thermal Protective	Tests show P

Туре 3 & 4 со	ype 3 & 4 coverall tests TPG with Standard Chemical Suit PBB = 53% including 3rd degree burns				
Tests show Pyrolor	Tests show Pyrolon <sup>™</sup> CRFR results in a much lower incidence of body burn than with standard chemical suits.				
Type 5 & 6 coverall tests	TPG with FSPE coverall PBB = 23.9% including 3rd degree burns	TPG with Standard SMS Coverall PBB = 20.5% including 3rd degree burns	TPG with FR SMS Coverall PBB = 19.6% including 3rd degree burns	TPG with Pyrolon <sup>™</sup> XT coverall PBB = 8.2% NO 3rd degree burns	TPG with Pyrolon <sup>T</sup> Plus 2 coverall <b>PBB = 7.4%</b> <b>NO 3rd degree</b> <b>burns</b>
Tests show Pyrolon <sup>™</sup> Type 5 & 6 coveralls result in a much lower incidence of body burn than with standard chemical suits. Note: there is almost no difference in performance between a standard SMS and an ER SMS. <b>PBB = predicted body burn</b>					

		Pyrolon <sup>™</sup> Plus 2	Pyrolon™ XT	Pyrolon <sup>™</sup> CRFR	Pyrolon <sup>™</sup> CBFR	Pyrolon™ Cool Suit
	EN 14116	🗸 Index 1	🗸 Index 1	🗸 Index 1	🗸 Index 3	✓ Index 1
	Туре б	√	1	1	1	
Pyrolon <sup>™</sup> garments	Type 5	1	$\checkmark$			
provide a range of protection	EN 1073	1	$\checkmark$			
	Type 4			$\checkmark$	$\checkmark$	1
	Туре 3			$\checkmark$	$\checkmark$	
	EN 11612				1	
	EN 1149-5	1	1	1	1	1





# Property

Abrasion Resist Flex Cracking Trapezoidal Tea Tensile Strenat Puncture Resist Anti-Static (Surface Resista Seam Strength \* according to EN 1149-5

# Pyrolon<sup>™</sup> XT

















# Flame retardant Type 5 & 6 breathable coverall.

- Pyrolon<sup>™</sup> garments meet the requirements of EN 14116 (Index 1) garments for protection against flames and heat.
- · Fabric will not ignite, chars at low temperature and unlike standard disposables does not continue burning after the ignition source is withdrawn.
- Can safely be used over thermal protective garments without compromising thermal protection.
- Note that Pyrolon<sup>™</sup> Plus 2 fabric will not ignite but is designed to be worn OVER thermal protective garments and will not provide heat protection if worn alone.
- · Intrinsic anti-static properties with very low surface resistance; anti-static does not wear off in use like standard disposables.

Physi	cal Propertie	S
	EN Standard	CE Class
ance	EN 530	3
	ISO 7854	6
r	ISO 9073	2
h	EN 13934	1
ance	EN 863	2
ance)	EN 1149-1	Pass* (<2.5 x 10 <sup>9</sup> Ω)
	EN 13935-2	2





# Flame retardant Type 5 & 6 breathable coverall.

- Pyrolon<sup>™</sup> garments meet the requirements of EN 14116 (Index 1) for garments for protection against flames and heat.
- · Includes laminated rip-stop scrim which improves strength and durability..
- · Fabric will not ignite, chars at low temperature and unlike standard disposables does not continue burning after the ignition source is withdrawn.
- Can safely be used over thermal protective garments without compromising thermal protection.
- Note that Pyrolon<sup>™</sup> XT fabric will not ignite but is designed to wear OVER
- thermal protective garments and will not provide heat protection if worn alone.
- Intrinsic anti-static properties with very low surface resistance; anti-static does not wear off in use like standard disposables.

Physi	cal Propertie	S
Property	EN Standard	CE Class
Abrasion Resistance	EN 530	2
Flex Cracking	ISO 7854	6
Trapezoidal Tear	ISO 9073	3
Tensile Strength	EN 13934	2
Puncture Resistance	EN 863	2
Anti-Static (Surface Resistance)	EN 1149-1	Pass* (<2.5 x 10 <sup>9</sup> Ω)
Seam Strength	EN 13935-2	3



against liquids see individua product data sheets.

\* according to EN 1149-5

Chemical & FR/Multi-Risk Protection





Lakeland Pyrolon<sup>TM</sup> CRFR coveralls provide a unique combination of both chemical protection to Type 3 & 4 and meeting the requirements of flame resistance standard EN 14116 - Index 1. Pyrolon™ garments use fabric that does not burn and unlike standard Type 3 & 4 chemical protective coveralls can be worn OVER thermal protective garments WITHOUT compromising thermal protection.



#### Pyrolon<sup>™</sup> CRFR Styles Style code 514 Jacket with elast cuffs Style code 428 Style code 101 Style code 016 Trousers with ela Lah Lab coat with 2 hip pockets, 4 stud fas icated hood, cuffs, waist & ankle Size: SM - 3X Size SM - 3X Size: SM - 3X Size: MD - XL Style code 022NS Style code 019 Style code 023NS Bespoke styles Rear entry gown with Overshoes with anti-slip Overboots with anti-slip available subject to MOQ's. elasticated cuffs soles and ties Size: MD - XI Size: One size Size: One size Available in: Grey Orange

- Combines Flame retardency to EN 14116 (Index 1) with Type 3 & 4 chemical protection.
- Approved to the latest 2015 version of EN 14116 which requires vertical flammability testing on the zip front fastening as well as the fabric - and requires that the zip functions after the test.
- Primarily designed to be worn over Thermal Protective Garments (TPG's - garments certified to EN 11612) without compromising thermal protection - as standard chemical suits will do
- Outer FR PVC barrier film laminated to a proprietary nonwoven substrate of viscose rayon.
- Fabric will not ignite, burn or drip molten polymer chars at a temperature lower than its ignition point.
- · Stitched and taped seams.
- Exceptionally soft and flexible fabric for superior comfort softer and more comfortable than most chemical suits.
- Coverall with elasticated hood, cuffs, waist and ankles. Double zip and storm flap front fastening. Other styles available.
- Lakeland 'Super-B' styling features 3-piece hood, 2-piece crotch gusset and inset sleeves. Ergonomically styled for superior freedom of movement, comfort and durability.

	Physical P	roperties	
Property	<b>EN Standard</b>	Result	CE Class
Abrasion Resistance	EN 530	>2000 cycles	6
Flex Cracking	ISO 7854	>40,000 <100,000 cycles	5
Trapezoidal Tear	ISO 9073	48 / 34.3 N	2
Tensile Strength	EN 13934	168/110N	3
Puncture Resistance	EN 863	19.2N	2
Anti-static (Surface Resistance)	EN 1149-1	Pass* (<2.5 x 10	)°Ω)
Seam Strength	EN 13935-2	186.80	4
Flame Retardency	EN 14116	Index 1 : Should not be worr	next to the skin
* according to EN 1149-5		·	

			ata is shown for a limite ole and tests can be cond		ls.
Chemical	CAS No.	Conc.	Normalised Breakthrough @ 1.0µg/ min/cm²/ CE Class	Normalised Breakthrough @ 0.1µg/min/cm <sup>2</sup>	Penetration according to ASTMF903*
Acetic Acid	64-19-7	98%	45 min / Class 2	40 min	NT
Acetone	8006-64-2		NT	12 min	>60 min
Acetonitrile	75-05-8	90%	NT	lmm	>60 min
Benzene	71-43-2	99%	NT	Imm	>60 min
Crude oil	8002-05-9	neat	NT	9	>60 min
Diesel Fuel	N/A	neat	NT	15 min	>60 min
Ethyl Acetate	141-78-6	99%	NT	16 min	>60 min
Formic Acid	64-18-6	99%	120 min / Class 4	120 min	NT
n-Hexane	2493-44-9		>480 min / Class 6	NT	>60 min
Hydroflouric Acid	7664-39-3	48%	20 min / Class 1	NT	>60 min
Methanol	67-56-1	50%	>480 min / Class 6	NT	>60 min
N-Butyl Acetate	123-86-4	99%	NT	NT	>60 min
Nitric Acid	7697-37-2	70%	NT	129 min	>60 min
Phosphoric Acid	mixture	85%	>480 min / Class 6	NT	>60 min
Sodium Hydroxide	1310-73-2	40%	>480 min / Class 6	>480 min	>60 min
Sulphuric Acid	7664-93-9	60%	>480 min / Class 6	NT	NT
Sulphuric Acid	7664-93-9	96%	>45 min / Class 2	38 min	>45 min
Toluene	108-88-3	99%	NT	6 min	>60 min

Normalised Breakthrough is provided at rates of 0.1µg/min/cm<sup>2</sup> and 1.0µg/min/cm<sup>2</sup>. Note that 'Normalised breakthough' is the time until the permeation RATE (i.e. the SPEED of permeation) reaches these rates. It is NOT an ndication of safe-use time and does not indicate when the chemical first breaks through the fabric. For more in-ormation about breakthrough times see the Chemical Suit Selection Guide and PermaSURE®.\* Note: Penetration kthrough is given according to US test ASTM F903 which measures the time until the chemical visibly breaks hrough the fabric. This may be appropriate in cases where chemicals are only harmful in larger volumes





#### Pyrolon<sup>™</sup> CBFR Styles



FR Standar	ds and Certification
EN 14116	Vertical Flammability Test (ISO 15025) Index 3 (No burning to sample edges / no flaming or molten debris / Afterflame <2s / No hole formation >5mm)
EN 11612 A1/C1	Limited Flame Spread (ISO 15025) Procedure A (A1) Radiant Heat Resistance (ISO 6942) C1: Time to Hti24 (Rise in Temperature of 24°C) >7s <20s

www.lakeland.com/europe











# High chemical barrier Type 3 & 4 chemical suit combined with FR properties to EN 14116 -Index 3.

- · Coverall with high level chemical barrier for protection against a wide range of hazardous chemicals.
- Certified as primary FR workwear to EN 11612 (A1/C1) will provide protection against heat and flame without wearing an FR garment underneath.
- Approved to the latest version of EN 14116 which requires vertical flammability testing on the zip front fastening as well as the fabric and requires that the zip functions after the test.
- Meets the requirements of FR standard EN 14116 to Index 3 (As test according to EN 15025 - not index 1 as other FR disposables. Note that Index 3 is the same requirements as detailed for FR garments in EN 11612 for thermal protective garments.
- Single zip and double storm flap front fastening with hook & loop seals enabling re-use where appropriate (chemical suits should ONLY be re-used if uncontaminated and undamaged. Decision on re-use is the users' responsibility).
- Coverall with hood, elasticated cuffs, waist and ankles. Version with attached feet available.
- Lakeland "Super-B style with 3-piece hood, crotch gusset and inset sleeves for superior freedom of movement and durability.

Pł	nysical Propertie	S
Property	EN Standard	CE Class
Abrasion Resistance	EN 530	6
Flex Cracking	ISO 7854	3
Trapezoidal Tear	ISO 9073	3
Tensile Strength	EN 13934	3
Puncture Resistance	EN 863	2
Anti-static (charge decay) *	EN 1149-3	SF=0.1/HDT=0.24s)
Seam Strength	EN 13935-2	4

Double layer, cushioned kneepads for comfort and durability.

\* Anti-static tested according to EN 1149-3 (Charge decay). Requirements in EN 1149-5 are: SF (Shielding Factor) >0.2 or Half Decay Time < 4s, so HDT of 0.24s is well within the requirement

Per	meation Test D	ata *
		micals tested see Permeation Data Fested at saturation unless stated.
Chemical	CAS No.	Result / CE Class
Acetone	67-64-1	>480 min / Class 6
Acetonitrile	70-05-8	>480 min / Class 6
Carbon Disulphide	75-15-0	>480 min / Class 6
Dichloromethane	75-09-2	>480 min / Class 6
Diethylamine	209-89-7	>240 min / Class 5
Ethyl Acetate	141-78-6	>480 min / Class 6
Hydrochloric Acid (37%)	7647-01-0	>480 min / Class 6
Hydrofluoric Acid (48%)	7664-39-3	>480 min / Class 6
n-Hexane	110-54-3	>480 min / Class 6
Methanol	67-56-1	>30 min / Class 2
Sodium Hydroxide (50%)	1310-73-2	>480 min / Class 6
Sulphuric Acid (98%)	7664-93-9	>480 min / Class 6
Tetrahydrafurane	109-99-9	>10 min / Class 1
Toluene	95-47-6	>480 min / Class 6
	s at 23°c. It is NOT the point a de and PermaSURE®. on™ CBFR is the COMBINATIO nited. However, more extensio	

What is aluminised clothina?

#### What is aluminised clothing designed to do?

Aluminised clothing is designed to protect against the hazard of RADIANT heat for approach or proximity work during maintenance or working close to high temperature heat sources such as industrial ovens and furnaces.

Whilst aluminised suits may have testing indicating some protection level against other forms of heat, such as molten drops and contact heat, they are not specifically designed for such protection. Further, they will offer only limited protection against ambient or convective heat. Lakeland ALM® garments are also certified to

Lakeland's ALM radiant heat protective clothing

provides a range of protection levels with or

How does aluminised

Aluminised clothing works by

reflecting heat energy away from

clothing work?

the wearer.

the EN 11611 welding applications standard. Aluminium has a radiant heat reflective co-efficient of 93-97%. Unless specifically stated aluminised garments

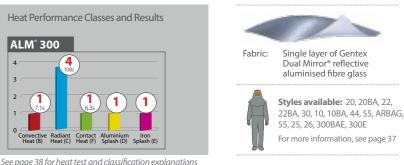
> Lakeland ALM<sup>®</sup> fabrics use a 100% Aluminium 'Dual-Mirror®' surface so up to 95% of radiant heat energy is reflected

ALM<sup>®</sup> 300

are NOT designed for fire entry.

without a moisture barrier.





Protective clothing is used in a wide variety of environments, situations and applications throughout a range of industries. Each one is different and each places garments under a unique set of stresses, strains and physical demands.

6

2

sales-europe@lakeland.com

(5

4

(7)

Yet most chemical protective clothing is made from polymers and non-woven materials which whilst having the benefit of being inexpensive, feature strength properties that are generally lower than their woven counterparts. So good design is vital in ensuring garments are built to cope with the various physical demands that might be placed on them.

Similarly, whilst comfort is primarily defined by the air permeability of the fabric, even a garment that is breathable will be uncomfortable if it is too tight, restricts movement or is poorly designed.

3

So effective ergonomic design is important in both maintaining the comfort of the wearer and in ensuring a garment lasts as long as required by the job.

Lakeland 'Super-B' Style Lakeland CE garments use a specific ergonomically styled pattern that features a unique combination of three key factors, along with other helpful design elements.

Three-piece hood with shaped centre-piece Some cheaper garments feature a simple 2-piece hood. Such hoods do not fit the head properly, restrict head movement and generally have a poor fit to respirator masks.

Lakeland garments not only feature a 3-piece hood which creates a more 3-D fit and resolves these problems, in addition the centre piece is a 'pointed oval' shape resulting in an even better fitting hood.

# Two-piece crotch gusset

The crotch is invariably the point where garments split first, partly because this is where most stress is apparent, and partly because on cheaper garments it is the point where four seams – two body and two leg - meet at one point.

Lakeland garments feature an inserted crotch gusset of two dart-shaped fabric pieces. This creates a more shaped body which spreads the stress and allows greater freedom of movement.

# Inset Sleeves

Most garments use the traditional 'bat-wing' style sleeve, in which the body forms a diagonal between the elbow and the waist. This is cheaper to produce as it uses less fabric, but it also restricts movement when a user reaches up. It also explains why some garments need thumb loops - because it results in pulling back of the sleeve and cuff.

Lakeland garments use the more expensive inset sleeve in which the body and arm follows the shape of the body. This allows greater freedom when reaching up and results in much less pulling back of the sleeve - so no thumb loops are required.

\* Many Lakeland garments are available in versions with thumb-loops where they are required for other reasons.

4 Cushioned Knee-Pads ChemMax<sup>®</sup> garments and some Cool Suits<sup>®</sup> feature double-layer cushioned kneepads which add comfort and durability in applications where crawling or kneeling is required.

5 Double zip and storm flap ChemMax<sup>®</sup> garments feature a double zip with handy ring-pulls and double storm flap front fastening for superior protection.

Higher neck line 6 For improved neck protection and better respirator mask fit.

#### Ø CE Chest Label

akeland CE coveralls feature a chest label containing all the legally required marking for CE certification, so users and supervisors can easily identify the correct garment is being worn

# 8 Push-Lock<sup>®</sup> glove

connection system All Lakeland chemical suits feature cuffs designed to work with the Push-Lock® glove connection system (see page 9) which provides a fully sealed, Type 3 tested connection with most chemical gloves.



www.lakeland.com/europe



2

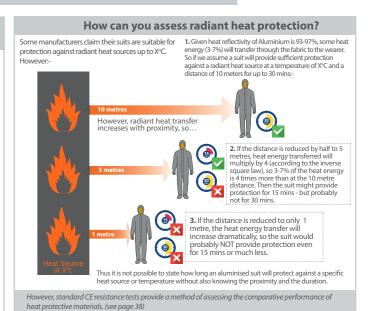
3

# Introduction: ALM<sup>®</sup> Aluminised Heat Protective Clothing

# What is aluminised clothing designed to do?

#### How does aluminised clothing work?

## How can you assess radiant heat protection?



Entry level aluminised suit for essential high temperature approach applications

- Outer surface of superior Gentex 'Dual Mirror®' 100% aluminimum.
- Reflects up to 95% of radiant heat energy so less heat penetrates through to the wearer, extending effective work periods.
- Hood includes gold reflective heat shield.
- Class 4 (highest class) protection against radiant heat.
- Available as full suit with jacket & pants or full coverall with hood, boots, glove and carry bag
- · Also available as individual items when required\*
- · Jacket and coverall include rear pouch for BA set
- · Range of accessory styles available such as sleeves, aprons and smocks
- \* For full EN 11612 protection the full suit including hood, gloves and boots should be worn as an ensemble

# Aluminised Heat Protection

# ALM<sup>®</sup> 500



# Aluminised suit with moisture barrier for use in approach areas with moisture or steam

- Outer surface of superior Gentex 'Dual Mirror®', 100% aluminimum.
- Reflects up to 95% of radiant heat energy so less heat penetrates through to the wearer, extending effective work periods
- Inner neoprene moisture barrier for moisture and steam protection
- Hood includes gold reflective heat shield
- · Class 4 (highest class) protection against radiant heat
- Available as full suit with jacket & pants or full coverall with hood, boots, glove and carry bag
- Also available as individual items when required\*
- · Jacket and coverall include rear pouch for BA set
- Range of accessory styles available such as sleeves, aprons and smocks
- \* For full EN 11612 protection the full suit including hood, gloves and boots should be worn as an ensemble

# Heat Performance Classes and Results AL M° 500 Radiant Contact Aluminium Heat (C) Heat (F) Splash (D)

See page 38 for heat test and classification explanation

# ALM<sup>®</sup> 700





Outer layer of Gentex Dual Mirror

aluminised fibreglass with inner neoprene moisture barrier

Styles available: 20, 20BA, 22, 22BA, 30, 10, 10BA, 44, 55, ARBAG, 55, 25, 26, 500BAE, 500E For more information, see page 37

Triple layer aluminised suit with moisture barrier and additional fibreglass thermal barrier for superior heat protection

- Outer surface of superior Gentex 'Dual Mirror®' 100% aluminimum, inner neoprene moisture barrier.
- Additional middle layer of thick fibreglass padding for higher level heat protection.
- Surface reflects up to 95% of radiant heat energy so less heat penetrates through to the wearer, extending effective work periods.
- · Hood includes gold reflective heat shield.
- Class 4 (highest class) protection against radiant heat. Note: the actual result is >600s. The threshold for class 4 is 95s, so the ALM® 700 is well above this.
- · Class 3 protection for convective and contact heat.
- Available as full suit with jacket & pants or full coverall with hood, boots, glove and carry bag
- · Also available as individual items when required\*
- Jacket and coverall include rear pouch for BA set
- Range of accessory styles available such as sleeves, aprons and smocks

\* For full EN 11612 protection the full suit including hood, gloves and boots should be worn as an ensemble

# Heat Performance Classes and Results ALM° 700 NB. Radiant heat esult is >600s - we beyond the Class 4 hreshold of 95s. Heat (C) Heat (F



Dual Mirror<sup>®</sup> aluminised fibreglass, inner neoprene moisture barrier with fibreglass aluminimum thermal barrier between. Styles available: 20, 20BA, 22,

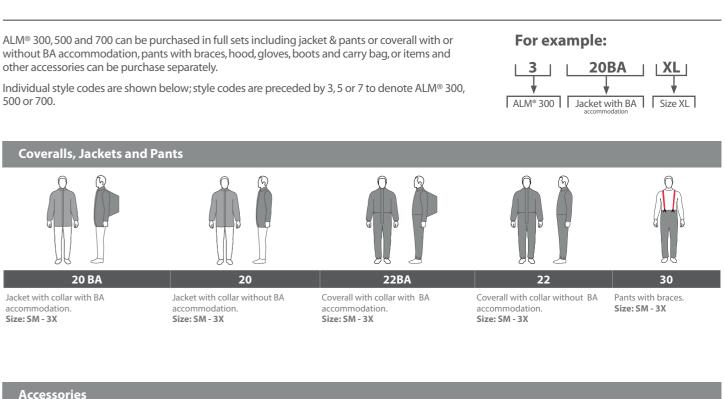
22BA, 30, 10, 10BA, 44, 55, ARBAG, 55, 25, 26, 700BAE, 700E For more information, see page 37



other accessories can be purchase separately.

500 or 700.

Coveralls, Jackets and Pants



Jacket with collar with BA Size: SM - 3X

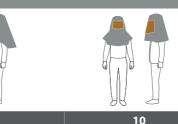
# Accessories

10 BA

Hood with gold plated visor

with BA accommodation.

Size: SM - 3X



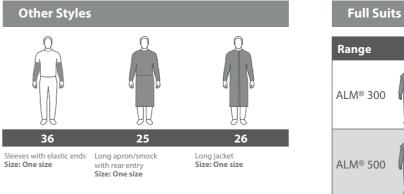
Size: SM - 3X

Hood with gold plated visor

without BA accommodation



(ALM® 300/500) Size: MD - XL



ALM® 7

See page 38 for heat test and classification explanations sales-europe@lakeland.com









ARBAG

Storage / carry bag for ALM suits.

44 Gloves with leather palms

Mitts with leather palms (ALM® 700)

#### Boots with leather soles. Size: One size

2		Code	Description	
300		300BAE	Jacket and pants or coverall with BA accommodation, hood, gloves, boots and carry case	
500		300E	Jacket and pants or coverall without BA accommodation, hood, gloves, boots and carry case	
500	00		500BAE	Jacket and pants or coverall with BA accommodation, hood, gloves, boots and carry case
500		500E	Jacket and pants or coverall without BA accommodation, hood, gloves, boots and carry case	
700		700BAE	Jacket and pants or coverall with BA accommodation, hood, gloves, boots and carry case	
/00		700E	Jacket and pants or coverall without BA accommodation, hood, gloves, boots and carry case	

Warning: ALM<sup>®</sup> garments will only provide full body protection to EN 11612 and the radiant heat levels tested when worn with all the items to provide full body protection. **Aluminised Heat Protection** 

Classes

B1: 4.0s to <10s

B2: 10.0s to <20.0s

B3: 20.0 or more

**Understanding Arc Flash Protection** 

# Understanding EN 11612 And Radiant Heat Protection



What is the purpose of the standard? What are the different heat tests it contains and how are they tested?

How is this useful in assessment of aluminium suits?

Fabric Heat Resistance Tests

Heat Type

Convective

Heat

Code

Test

ISO 9151 B

EN 11612 What is the purpose of the standard? The EN 11612 introduction states it contains MINIMUM PERFORMANCE LEVELS for garments for protection against heat and flames and is not intended as a 'benchmark' many applications will require higher levels of protection than the minimum.

# What are the different heat tests it contains and how are they tested?

Fabric Flammability Tests			
Test method	EN 15025 : Procedure A (Code letter A1)		
Status	Required: applies to fabric and seams		
Description	Flame applied to centre of vertical fabric sample for 10 seconds		
Requirements	<ul> <li>No flame shall reach the sample edge</li> <li>No flaming or molten debris</li> <li>No hole formation &gt; 5mm</li> <li>Afterglow should be ≤ 2s</li> <li>Afterflame should be ≤ 2s</li> </ul>		

Test method	EN 15025 : Procedure B (Code Letter A2)
Status	Optional - applies to fabric and seams
Description	Flame applied to bottom edge of vertical fabric sample
Requirements	<ul> <li>No flame shall reach top or vertical edges</li> <li>No Flaming or molten debris</li> <li>Afterglow should be ≤ 2s</li> <li>Afterflame should be ≤ 2s</li> </ul>

until a rise of 24°C on the other side of the fabric time taken for temperature rise the longer a garment will protect Lowest class is B1, highest class is B3: the lor ISO 6942 C Radiant Fabric sample exposed to radiant C1: 7.0s to <20.0s C2: 20.0s to < 50.0s Heat heat source of 20-40Kw C3: 50.0s to <95.0s Heat calorimeter records the time C4: 95.0s or more until a rise of 24°C on the other side of the fabric Lowest class is C1, highest class is C4: the longer time taken for temperature rise the longer a garment will protect F1: 5s < 10s ISO Contact Fabric sample placed over heated 12127-1 cylinder at 250°c F2: 10s < 15s Heat F3: 15s Calorimeter behind fabric measure time to a rise in temperature of 10°c F1 is the lowest. F3 is the highest, the longer time taken for temperature rise the longer a garment will protect Molten Metal Splash Tests Dbjective is to indicate the mass of molten metal required to damage a layer of PVC (simulating human skin) held behind the test fabric. The greater the mass required, the better the protection. ISO 9185 D Molten aluminium at 780°c dripped D1: 100g <200g Molten D2: 200a <350a Aluminium onto fabric sample at 60°c angle D3: 350g Splash ISO 9185 Molten Iron E1:60a <120a Molten iron at 1400°c dripped onto fabric sample at 75°c angle E2: 120g <200g Splash E3: 200g D1/E1 are the lowest. D3/E3 are the highest. The fabric will protect against a greater mass of the molten metal

Note: any ONE of the heat protection performance tests with a Class 1 result is required

Small flame applied to lower

surface of horizontal fabric sample

Heat calorimeter records the time

Description

Aluminised suits are primarily designed to
protect against RADIANT HEAT.

ssessment of aluminised suits?

How is this useful in

This is assessed as the temperature rise likely to cause pain from a 2nd degree burn at this heat energy level.

The ISO 6942 radiant heat test measures the time until a temperature rise of 24°C occurs behind the fabric given a heat source of 20 to 40Kw of radiant heat energy.

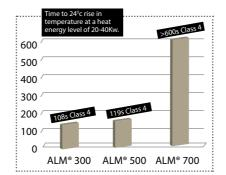
Class C1	Class C2	Class C3	Class C4
7.0s to 20.0s	20.0s to 50.0s	50.0s to 95.0s	95.0s or more
Comparing the performance results of different products will indicate the relative effectiveness of			

protection By calculating the likely heat energy level in Kw given the distance from the heat source, an approximate

indication of how long wearer will be protected for can be determined.

Where available, considering the actual result of the test as well the product classification can give more detail. Actual Results for Lakeland ALM® garments are indicated by the graph.

Note: Such an analysis can only provide approximate indications as other factors may effect the results - such as ambient temperature and the physiology of the wearer. It is always the users responsibility to determine suitability of a garment for an application



Although all 3 ALM® garments are measured as Class 4. ALM<sup>®</sup> 700 provides a much higher level of protection - and therefore facilitates greater working times and more protection, than 300/500.

Arc Flash garment? A. ASSESS	ur in any industrial What are the hazards of Arc Fla:
<ul> <li>Arc Flash occurs when an electrical charge jumps between two terminals or from a terminal to earth</li> <li>Flash protective garments are marily designed to protect against the thazard of electric arc and not the correct as shock or concussive force.</li> <li>How do you select the correct Arc Flash garment?</li> <li>Set Marc Blash garment?</li> </ul>	circuit occurs 2. Arc Flash incidents present 3 hazard to intense Heat Church Rash incident fatalities occur as a result of burns from
<ul> <li>an generate enormous amounts of heat energy and temperatures of up to 35,000°C that's roughly the temperature of the surface of the sun!</li> <li>How do you select the correct Arc Flash garment?</li> </ul>	Studies suggest that 80% of Arc Flash incident fatalities occur as a result of burns from
Arc Flash garment? A. ASSESS	
	ee stages to selecting an arc flash garments
level Ris	B. IDENTIFY C. SELECT dentify appropriate Hazard Risk Category (HRC) or Arc Thermal Protective Value (ATPV) requirement Construction with the correct minimum HRC or ATPV
<ul> <li>ASSESS the incident heat energy level</li> <li>energy level released in an arc flash incident can be calculated ording to the voltage in the circuit, the working distance from terminal, the distance between the terminals and the related ipment class.</li> <li>Heat energy calculators are avail</li> <li>US standard NFPA 70E identifies heat energy levels</li> <li>NFPA 70E also provides a list of s associated heat energy levels and</li> </ul>	A 'Calorie' is a measurement of energy: 1 calorie is the energy required to - raise the temperature of 1 gram of water

These tests measure the level of protection in cals/cm<sup>2</sup> based on 'the heat energy required to pass through the fabric resulting in 50% probability of a 2nd degree burn'

EN 61482-1-2 measures arc protection for low energy levels according to the 'arc-in-a-box' m protection. This certification does NOT identify an ATPV and certified garments are suitable of situations.

### C. SELECT Arc clothing with the minimum required HRC or APTV rating

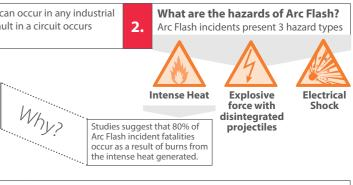
www.lakeland.com/europe



Arc clothing should be labelled EITHER with an HRC classification or an ATPV rating.

EXAMPLE: If assessed Heat Energy Level in the incident is 23 cals/cm<sup>2</sup>, the garments selected should be either:

Combinations of garments can be used to increase protection to the required level. Thus wearing 2 layers of clothing with an ATPV of 8 cals/cm<sup>2</sup> can be reasonably Layering of assumed to achieve an ATPV of at least 16 cals/cm<sup>2</sup> garments



HRC is the identified classification of garments according to the ATPV measurement and defines four classes of garment:-				
	HRC 1	HRC 2	HRC 3	HRC 4
	4	8	24	40
	Hazard Risk Categ		ory (up to cals/cm <sup>2</sup> )	
_	thod. It identifies two classes of nly for protection in low voltage		EN 61482-1-2: Cla EN 61482-1-2: Cla	· · ·

HRC Class 3 (up to 24 cals/cm<sup>2</sup>)

OR An ATPV rating of AT LEAST 23 cals/cm<sup>2</sup> Arc<sup>®</sup> 43

# **Arc Flash Protection**

# Arc<sup>®</sup> X - Arc Flash Rainwear





hazard protection.

- 98% Polyester/2% carbon fibre laminated to MOD cotton knit fabric weight 373gsm. Certified to all relevant standards including hi-vis, flame and heat protection, arc flash
- (both standards) and anti-static requirements
- Fold-away hood with drawstring oversized to accommodate a hard hart Hook & loop adjustable wrists and ankles
- Adjustable braces with quick-release clasps

Bib & Brace Pants – Hi-vis orange

FILYSICA	rroperties
Property	EN Standard
Abrasion Resistance	EN 530
Tear Resistance	EN 9073-4
Tensile Strength	EN 13934-1
Puncture Resistance	EN 863
Penetration/R	epellency E
Penetration/R Chemical	epellency E Penetration Clas
Chemical	Penetration Clas
<b>Chemical</b> Sulphuric Acid 30%	Penetration Class
<b>Chemical</b> Sulphuric Acid 30% Sodium Hydroxide 10%	Penetration Class
<b>Chemical</b> Sulphuric Acid 30% Sodium Hydroxide 10% D-Xylene	Penetration Class

A NENS 09	Meets desig
ISO 13688:2013	Protective C
ISO 20471:2013 + A1:2016	High Visibilit
-3279-TOM:2016	High Visibilit
61482-1-2:2007	Protection a
61482-1-1:2009	Protection a
11612:2015	Protection a
11611:2015	Clothing for
14116:2015	Protection a
13034:2005+A1:2009	Protective clot
343:2003 +A1:2007/AC:2009	Protection a
1149-5-2008	Anti-Static C

#### lacket - Design features

<ul> <li>Jacket length 79cm at front – 85cm at back</li> </ul>
<ul> <li>Full length zipper front with hook &amp; loop fastening storm flap</li> </ul>
Stand-up collar
Wide hood with drawstring to fit easily over hard hat – can be neatly folded away in the collar
Radio pocket on right breast with hook & loop fastening flap
<ul> <li>Front hanging clips left and right</li> </ul>
<ul> <li>Side pockets with zipper closures and secured flap covers</li> </ul>
Hook & loop adjustable cuffs
<ul> <li>2" silver reflective tape with 'H-Back' or 'X-Back' options</li> </ul>



		<b>,</b>
Arc <sup>®</sup> 43 Styles		
AR43-HD-TSP18 Hood with arc rated removable	AR43-SC-TSP18 81cm coat with stand up collar.	AR43-BO-T

TSP18 ragian sleeves -hook and loop adjustable plastic buckles, teardrop style swing pockets, leg openings Size: SM - 3X with velcro adjustments. No metal tenings. Size: SM - 3X

AR43-G-TSP18 AR43-C-TSP18 AR43-R-DH ARBAG Gloves - 40cm lenath fa 43 cal Arc Flash p full cove

Size: SM - 3X Size: One size

ning.

tinted sealed visor (40 cals/cm<sup>2</sup>)

with hook and loop fast Size: One size

long coat/robe

Carry case for eas transport and storad

sales-europe@lakeland.com

Triple layer of high-spec, superior, cellulosebased flame and heat protective fabric for high level Arc Flash heat protection.

- 3-layer fabric provides an Arc Thermal Protective Value of up to 43 cal/cm<sup>2</sup>\*
- 3 layers of 240qsm European-made fabric: 48% modacrylic / 37% cellulosic / 15% para-aramid... 720gsm total weight
- · Full suit consists of hood with arc visor, jacket, bib & brace pants with braces, gloves and boots
- Carry / storage case included
- Hood features 40 cal-rated arc visor, sealed with hook and loop fastening and hanging loop
- 81cm jacket features raglan sleeves for superior fit and freedom of movement
- Bib & Brace pants with swing pockets
- · Hook and loop fastenings used throughout
- Seams are five needle safety stitch with FR/Aramid thread \* Note: Results for fabric: visor offers 40 cal/cm<sup>2</sup>

	Flame, Heat and Arc	Thermal Protec	tive Perform	nance
	Property	EN Standard	Result	CE Class
	Flame Spread - Face Ignition	ISO 15020-2000	A1	-
512	Heat Resistance	ISO 17492	Pass	Pass
1116	Convective Heat	ISO 9151:1995	5.2 sec	B1
EN	Radiant Heat	ISO 6942:2002	12.2 sec	C1
	Dimensional Change md/cd	ISO 5077:2000	-3% / -2.5%	Pass
<b>182</b>	Arc Protection - Box Method	EN 61482-1-2	7 Ka	2
161482	Arc Protection - ATPV	EN 61482-1-2	43 cal/cm <sup>2</sup>	2
EN	Arc Protection - HRC	NFPA 70E	HRC 4	-

	Physical Proper	ties	
Property	EN Standard	Result	CE Class
Tensile Strength (N) - md	EN 13934-1:2013	970	Pass
Tensile Strength (N) - cd	EN 13934-1:2013	630	Pass
Trapeziodal Tear - md	ISO 13937-2	29	Pass
Trapeziodal Tear - cd	ISO 13937-2	26	Pass
Seam Strength (N)	EN 13935-2	355	Pass
Note: the above strength properties relate to testing on ONE layer of the ARC® 43 fabric only. The garment consists of an assembly of THREE layers of the fabric.			

www.lakeland.com/europe












# Breathable, hooded jacket and pants for outdoor arc flash heat protection with inherent FR properties, high ATPV and multiple

- Tough, front-zipper fastening with hook & loop secured storm flap
- Tested to the EN 17491-4 'Type 4' spray test to prove its effectiveness at keeping out rain showers Meets EN 343 Class 3:1 Water Penetration/Water Vapour



Pants - Design features Bib & brace style pants

• Adjustable hook & loop ankles

& doffin

 Attached braces with adjustable straps and quick-lock clips Two patch-pockets with flap covers and hook and loop fastenings Hook & loop front fastening for easy donning

gainst rain: water penetration and water vapour resistance

ing (Tested to EN 1149-3: Charge Decay)

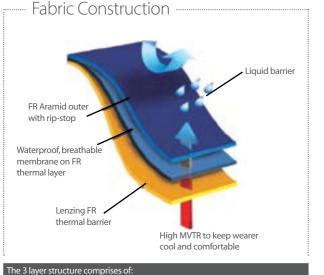




# **Fire Fighters Clothing**

# CE OSX<sup>®</sup> Fire Fighters Clothing





The 3 layer structure comp	rises of:	
Outer layer	Middle layer	Inner layer
2 options: Flexible FR Aramid with rip stop / Nomex®	Breathable moisture barrier membrane	Lenzing FR thermal barrier to enhance heat protection

# CE Certified fire fighters turnout gear in lightweight materials and including Lakeland Drag Rescue Device as standard.

- Based on the Lakeland's US 'OSX® Attack' design, the CE OSX® EN certified fire fighters turnout gear uses lightweight materials to ensure comfort and freedom of movement in the most demanding call outs.
- As standard CE OSX<sup>®</sup> includes features such as the Lakeland DRD - Drag Rescue Device, radio clip and re-enforced kneepads.
- Lakeland also manufactures a whole range of fire fighters clothing meeting the requirements of US NFPA standards, and can make a variety of styles and additional features. Contact Lakeland for more details.
- Advanced FR materials with two optional outer fabrics, lightweight design and features focused on those that make a real difference - so you don't have to carry around features you don't need.

# CE OSX<sup>®</sup> Jacket features:-

- Throat protection tab Micro-clip for radio
- Inset sleeve design for
- superior freedom of movement Knitted Keylar<sup>®</sup> cuff with thumb-hole
- for superior comfort and protection
- Adjustable drawstring waist for improved comfort
- Two hand-warmer pockets with drain holes
- Convenient liner pocket
- Lakeland innovative Drag Rescue Device when the worst happens drag a downed colleague to safety
- Also available: long coat

#### CE OSX<sup>®</sup> Pants features:-

- Adjustable waistband for increased comfort
- Leather-bound edges for toughness and durability

**CE** Certification and Physical Properties Data

FR Aramid Outer

Pass

Pass

EN Class

4

X2

X2

X2

X2

Y2

72

Result

575.5N

17.2 sec

>4s

>18s

>4s

>20kPA

<30m<sup>2</sup> Pa/W

- 8-point suspenders included
- Reinforced knee-pads for tough
- durability
- Slanted slash pockets



٦	Packaging
1	Most chemical and Typ





Most Lakeland chemical suits are manufactured from polymers which are inert materials and are unaffected by normal temperatures and conditions. They can be stored in normal storage facilities. Keep dry and avoid strong light or sunlight or temperatures below -15°C

Larger garments such as ARC® and ALM® garments are better stored by hanging. If storing for re-use ensure garments are dry and clean before storage.



Iraining Training on selection, use and maintainance, include pressure testing of gas-tight suits is available on request from Lakeland staff.



# Additional Information

# Selection, Use, Storage, Shelf-Life and Disposal

Selection of the correct protective clothing for the task is important in ensuring adequate protection, optimum comfort and minimal cost. Whilst ensuring certification to the appropriate standards related to the application is a good starting point, CE standards represent MINIMUM required performance and selection may depend on a combination of factors relating to the hazard, the task and the environment, many of which may NOT be addressed by standards. Furthermore, standards generally deal with hazards in isolation whereas in the real world users often face multiple hazards at the same time; if more than one item of PPE must be used it may be important to consider how they work together and whether use of one compromises effectiveness of another (e.g. if both chemical and FR protection is required, you cannot simply wear a standard chemical suit over a thermal protective garment (see Pyrolon<sup>TM</sup> introduction, page 30). For a guide to factors for consideration in selection of chemical suits and Type 5 & 6 coveralls refer to Lakeland's Guides to selection.



Before use, all suits should undergo a thorough visual inspection to ensure there are no tears, wear or other damage evident and that zips and elastic are intact and function correctly. Do not use any garment with apparent damage or wear as this will compromise protection.

Donning and doffing (especially the latter during which suits may be contaminated) is a critical part of the application; correct donning is vital in ensuring correct protection is provided. Lakeland recommends written donning and doffing procedures are established and that a "buddy" system, in which a colleague assists in both donning and doffing and conducts the final check, should always be used. Detailed advice on donning and doffing is available from Lakeland separately and a video on donning and doffing of chemical suits is available on the

During use where possible monitor suits for damage, wear or contamination. Damaged or heavily contaminated suits should be removed, disposed of and replaced as soon as possible.



Re-Use Most Lakeland garments are designed as single use and disposal is advised after one use. However, regardless of age, or whether a garment is classed as "disposable" or "re-usable", if a garment is undamaged and uncontaminated by any chemical, it may be re-used if appropriate.

Note however that any fabric that has been previously contaminated by a chemical may have a lower breakthrough time than when new. Contaminating chemicals may permeate into the fabric and cannot be removed by a decontamination shower or other cleaning method: de-contamination may remove chemical on the surface but will not remove chemical that has permeated into the fabric. Thus we do not advise re-use of contaminated suits (whether

#### ALM<sup>®</sup> Suits

ALM<sup>®</sup> suits rely on the reflectivity of the aluminised surface to reflect away radiant heat energy. Thus it is vital that suits are kept clean: a dirty aluminised suit will not work! Suits can be wiped clean after use with a weak detergent solution and should be hung to dry before storage. Also ensure suits that are torn or damaged are also not re-used as this might also affect reflectivity.

'disposable' OR 're-usable') that have been contaminated by a hazardous chemical.

#### Interceptor Plus®

All Interceptor® Plus gas-tight suits are pressure tested to ensure leak-tightness before leaving the factory. However, we recommend pressure testing of Interceptor® suits on receipt before use (to ensure no damage has occurred in transit) after every use before storage and/or as part of an annual service program

#### Note: that it is entirely the user's responsibility to determine if re-use of a garment is safe.

# 

EN Standard Description

EN 13935-2-2 Seam strength

EN 367

EN 367

EN ISO 6942

EN ISO 6942

EN 20811

EN 31092

EN 1149-5:2008 Anti-static propertie

EN 469:2005 Protective clothing for fire-fighters

Heat transfer - flame (RHTI,

Heat transfer - flame (RHTI

Heat transfer - radiation (RHTI\_\_)

Heat transfer - radiation (RHT)

Water penetration

Water vapour resistance

Nomex<sup>®</sup> Outer

An optional outer

fabric will be available

soon. Updated details

available on request

EN Class

Result



#### Shelf-life

Lakeland chemical and Type 5 & 6 suits are generally constructed from inert polymers that are unaffected by normal storage conditions. In unopened bags and in such conditions (-10°C to 50°C, dry and away from direct light) the

expected shelf life can be 10 years or more. Some discolouration of fabrics may occur over time, but this merely relates to seepage of dyes and does not affect fabric performance

However some specific properties of fabrics MAY alter over time. In particular anti-static properties result from a topical treatment which will degrade over time and in use (see page 28).

It is vital that all garments, regardless of age, but especially after a longer shelf life, are thoroughly checked for damage or wear immediately before use. Do not use any garment that appears worn or damaged. It is always the end user's responsibility to ensure any garment is fit for purpose.



#### Interceptor Plus<sup>®</sup>

Interceptor Plus® is a EN 943 Type 1a gas-tight garment that fully seals the wearer against harmful gases and vapours in the environment. Leak tightness is confirmed through the use of an internal pressure test which inflates the suit and then ensures it does not lose pressure over time.

Because damage may occur during freight we recommend that Interceptors® are pressure tested on receipt to ensure leak-tightness. For suits in storage we also recommend that a regular maintenance procedure should be established with checks every 6 to 12 months naximum that includes both an internal pressure test and a detailed visual check

We also recommend that if possible Interceptor® suits should be pressure tested before use and after each use before being stored for re-use. Any suit that fails a pressure test should not be used in any hazardous area but may be downgraded for training purposes and should be clearly marked 'Training Suit Only'

All chemical suits should as a minimum undergo a thorough visual inspection before every use. Look for abrasion, tears, wear and any damage that might compromise protection. If in doubt do not use a suit in a hazardous area. Training and instructions on conducting pressure tests are available on request.



#### Disposal

Uncontaminated garments can be disposed of as standard waste according to local regulations. However, contaminated garments may require decontamination before disposal and must be disposed of according to regulations relating to the chemical concerned



#### CE Certification

All garments presented are certified to relevant CE standards. Lakeland's policy is to ensure where possible garments are certified to the latest versions of standards. As required by the new PPE Regulation EU 2016\_425 Declarations of Conformity for all products are downloadable from www.lakeland.com/europe and copies of CE

certificates are available on request.

Selection of protective clothing means choosing the best garment for the task in hand. This is important not only in ensuring adequate and effective protection, but also in optimising comfort and minimising cost.

CE certification ensures garments meet minimum performance requirements and is a good starting point for selecting the best suit for the job. However, every application is different and meeting CE minimum performance requirements does not mean a suit is perfect for all or that operators are adequately protected. There are many factors relating to the hazard, the task and the environment that may affect garment choice and these should be assessed as part of a selection procedure.

Lakeland's Guides to Chemical Suit and Type 5 & 6 coverall selection provide useful guides to the various factors that might be important, along with explanations of tests, summaries of chemical permeation and penetration performance and detailed product information and comparisons

Detailed product information is also available from individual product datasheets downloadable from www.lakeland.com/europe

Lakeland protective clothing provides an expanding range of options for protection against the hazards of chemicals, flames and heat.

#### Why choose Lakeland?

The wide choice of fabrics and styles means users can target protection more specifically to their unique application - which means better protection, optimal comfort and minimal cost. Lakeland offers the right tool for the job... because if all you have is a hammer, everything looks like a nail...

#### **Expertise from Experience**

We are the experts. Lakeland was the original manufacturer of disposable protective clothing so our know-how is derived from several decades experience of developing, designing, manufacturing and supplying protective clothing. When you talk to Lakeland you talk to the experts.

#### World-Wide Presence and Growth

Lakeland is growing internationally with production and sales operations in every region and users of Lakeland products in over 40 countries. So we can bring you the best in fabrics, innovations and technical expertise and advice wherever you do business

#### Know the Maker

Lakeland Protects People. It is our core business. Our key products are developed by us, designed by us and manufactured in our own production facilities. Because we manufacture we have complete control over planning, quality and delivery.

We develop | We design | We make | We deliver

Let us help you Protect Your People<sup>™</sup>



#### Lakeland Europe Limited

Units 9-10 Jet Park Newport East Yorkshire HU15 2JU United Kingdom

T: +44 1430 478140 F: +44 1430 478144 W: www.lakeland.com/europe E: sales-europe@lakeland.com







Sign up to the Lakeland Blog for regular and informative articles on Protective Clothing. **blog.lakeland.com/europe** 



Scan me To download product data theets, CE ortificates, Declarations of Conformity, fact theets, application guides and white papers